# TABLE OF CONTENTS

UNIT	CHAPTERS	PAGE NO.
Unit 1	<ul> <li>Overview of Dairy Farming in India</li> <li>Scenario of dairy farming sector in India</li> </ul>	1-10
Unit 2	<ul> <li>Breeds of Dairy Animals</li> <li>Different cow breeds (Indigenous and exotic breeds)</li> <li>Different body parts of cow and buffalo</li> </ul>	11-18
Unit 3	<ul> <li>Livestock Housing System-I</li> <li>Different types of animal housing</li> <li>Equipment and machinery in an animal housing</li> <li>Routine activities at a dairy farm</li> </ul>	19-31
Unit 4	<ul><li>Livestock Housing System-II</li><li>Layout of animal housing</li></ul>	32-36
Unit 5	<ul> <li>Transfer of Livestock to another Location</li> <li>Purpose and modes of livestock transfer</li> </ul>	37-43
Unit 6	<ul> <li>Feeding and Watering for Livestock</li> <li>Types, characteristics, and composition of animal feed</li> <li>Feed requirements of dairy animals</li> <li>Method of preparation of animal feed</li> <li>Maintain the feed and water supply in a dairy farm</li> </ul>	44-85

# UNIT 1 : OVERVIEW OF DAIRY FARMING IN INDIA

Dairy farming is one of the major sources of livelihood in India, particularly in the rural areas. The country has a long history of dairy farming, and it has been an integral part of the Indian agricultural system for centuries. With a huge population and a growing demand for dairy products, the dairy farming industry in India has grown significantly over the years. In this book we will provide an overview of dairy farming in India, including its history, current status, challenges, and prospects.



# Session 1: Scenario of Dairy farming sector in India

Dairy farming has been an important part of Indian agriculture for centuries. In ancient times, cows were considered sacred and were worshipped by the people. Dairy products such as milk, ghee, and curd were an essential part of the Indian diet. With the arrival of the British, the Indian dairy industry saw significant changes. The British introduced modern methods of dairy farming, such as crossbreeding and the use of milking machines. However, the industry remained largely undeveloped until after independence in 1947.

In the 1960s, the Indian government launched the Operation Flood program, which aimed to increase milk production and improve the livelihood of smallscale dairy farmers. The program was successful in increasing milk production and establishing a network of milk cooperatives across the country. Today, India is the largest producer of milk in the world, with over 187 million metric tons of milk produced annually.

# Importance of Dairy Farming in India

Dairy farming is of great importance in India for various reasons. Here are some of the key reasons why dairy farming is important in India:

Livelihoods: Dairy farming provides a source of livelihood to millions of rural households in India. Most dairy farmers in India are small-scale, family-run enterprises, and the income from dairy farming supports their daily needs and expenses.

Nutrition: Milk and milk products are an important source of nutrition in India, particularly for children and women. The high protein content in milk makes it an important component of a balanced diet.

Employment: The dairy industry in India is a major employer, providing employment opportunities to millions of people in the country. This includes not just dairy farmers, but also workers in the processing and marketing segments of the industry.

Foreign exchange earnings: India is the largest milk-producing country in the world, and the export of milk and milk products contributes significantly to the country's foreign exchange earnings.

Poverty reduction: Dairy farming has the potential to reduce poverty in rural areas of India by providing a sustainable source of income and improving the overall economic conditions of farmers.

Agricultural diversification: Dairy farming provides an opportunity for agricultural diversification, particularly for small and marginal farmers who have limited options for crop cultivation.

Rural development: Dairy farming can contribute to the overall development of rural areas by providing employment opportunities, improving infrastructure, and promoting the growth of other related industries.

In conclusion, dairy farming is of great importance in India for various reasons, including its contribution to livelihoods, nutrition, employment, foreign exchange earnings, poverty reduction, agricultural diversification, and rural development. The dairy industry in India has the potential to continue to grow and contribute to the overall development of the country, provided that the necessary support and infrastructure are in place.



# Milk Production in India

India is the largest milk-producing country in the world, with an estimated production of 188 million tonnes of milk in 2021. Milk production in India has been increasing steadily over the years, with an average annual growth rate of around 6% in the last decade.

Here are some key facts and figures about milk production in India:

States: The top milk-producing states in India are Uttar Pradesh, Rajasthan, Madhya Pradesh, Gujarat, and Andhra Pradesh.



Dairy Animals: The main dairy animals in India are cows and buffaloes. Buffaloes are the primary source of milk in India, accounting for around 56% of the total milk production, while cows account for around 44%.

Small-scale farmers: Most milk production in India is done by small-scale farmers who own a few dairy animals. These farmers account for around 75-80% of the total milk production in the country.

Cooperative Societies: Dairy cooperatives, such as Amul and Mother Dairy, are also major players in the milk production sector in India. These cooperatives procure milk from small-scale farmers and process it into various milk products.

Productivity: The average milk yield per animal in India is low compared to other major milk-producing countries. The average milk yield per cow and buffalo in India is around 1,200 and 1,400 litres per year, respectively.

Technology: The adoption of modern technologies, such as artificial insemination, improved breeds, and milking machines, has helped to increase the productivity and efficiency of milk production in India.

Government initiatives: The Indian government has launched several initiatives to support milk production in the country, such as the National Dairy Plan, which aims to increase milk productivity, and the Dairy Processing and Infrastructure Development Fund, which provides financial assistance for setting up milk processing facilities.

# **Government Initiatives and private participation**

The Indian government has taken several initiatives to promote the growth and development of the dairy farming sector in the country. Here are some key government initiatives:

National Dairy Plan: The National Dairy Plan (NDP) is a government initiative launched in 2011 with the objective of increasing the productivity of dairy animals and improving the quality of milk in the country. The NDP aims to cover around 50% of the country's milk production by 2022.



Dairy Processing and Infrastructure Development Fund: The Dairy Processing and Infrastructure Development Fund (DIDF) is a government scheme launched in 2017 to provide financial assistance for setting up modern milk processing infrastructure in the country. The DIDF aims to provide funding support of Rs. 8,004 crore to eligible dairy cooperatives and private dairy processing units over a period of 3 years.

Rashtriya Gokul Mission: The Rashtriya Gokul Mission (RGM) is a government scheme launched in 2014 with the objective of promoting the conservation and development of indigenous breeds of cattle and buffaloes. The RGM aims to set up breeding centres and improve the genetic quality of indigenous breeds to increase their productivity.



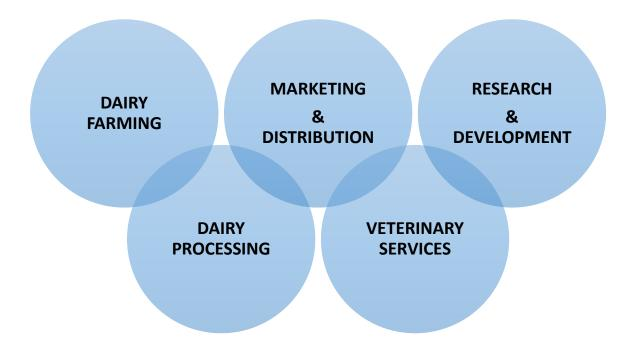
National Programme for Bovine Breeding and Dairy Development: The National Programme for Bovine Breeding and Dairy Development (NPBBDD) is a government scheme launched in 2014 to promote the adoption of scientific breeding practices in the dairy farming sector. The NPBBDD aims to increase the productivity of dairy animals through the use of artificial insemination and other modern breeding technologies.

Apart from government initiatives, private participation is also playing a significant role in the growth and development of the dairy farming sector in India. Private players, such as dairy cooperatives, private dairy processing units, and international dairy companies, are investing in modern milk processing infrastructure, research and development, and marketing and distribution networks to tap into the growing demand for milk and milk products in the country.

In conclusion, government initiatives and private participation are both important for the growth and development of the dairy farming sector in India. While the government is taking steps to provide financial assistance and promote the adoption of modern technologies, private players are investing in infrastructure and marketing to tap into the growing demand for milk and milk products in the country.

# **Employment potential in dairying**

Dairying is an important agricultural activity in India, and it has significant potential for employment generation. The dairy sector in India provides direct and indirect employment to millions of people, including farmers, dairy workers, milk processors, marketers, and transporters. Here are some key employment opportunities in the dairying sector:



Dairy Farming: Dairy farming is the primary activity in the dairy sector and provides employment opportunities to a large number of farmers and farm workers. Dairy farmers rear and manage dairy animals, including cows and buffaloes, and supply milk to dairy processing units. Dairy Processing: The dairy processing industry is an important source of employment in the dairy sector. Dairy processing units employ workers for milk collection, processing, packaging, and distribution.

Marketing and Distribution: The marketing and distribution of milk and milk products is another important activity in the dairy sector. Retailers, wholesalers, and distributors play an important role in the marketing and distribution of milk and milk products and provide employment opportunities to a large number of people.

Veterinary Services: Veterinary services play a crucial role in the dairy sector as they are responsible for the health and well-being of dairy animals. Veterinary doctors, technicians, and other professionals provide employment opportunities in the sector.

Research and Development: Research and development in the dairy sector is important for the development of new technologies and practices that can improve the productivity and efficiency of dairy farming. Research and development institutions and professionals provide employment opportunities in the sector.

The dairy sector in India has significant potential for employment generation, and it provides employment opportunities to millions of people, including farmers, dairy workers, milk processors, marketers, and transporters. The sector is expected to continue to grow and expand, providing more employment opportunities in the coming years. The adoption of modern technologies and practices is likely to create new employment opportunities and increase the productivity and efficiency of the sector, thereby boosting employment and income opportunities in the rural areas.

# **Employment opportunities in dairy sector**

The dairy sector in India is a significant contributor to the country's economy, and it provides numerous career opportunities for individuals who are interested in working in this field. Here are some of the career opportunities available in the dairy sector:

7

Dairy Farm Manager: Dairy farm managers oversee the daily operations of dairy farms. They are responsible for managing and supervising dairy farm workers, maintaining herd health, and ensuring milk quality and production.

Dairy Nutritionist: Dairy nutritionists are responsible for creating and implementing nutrition programs for dairy animals. They work with farmers and veterinarians to ensure that the animals are receiving a balanced diet that meets their nutritional needs.

Dairy Extension Officer: Dairy extension officers work with farmers to provide information and training on best practices in dairy farming. They are responsible for promoting modern technologies, practices, and products that can help improve the productivity and efficiency of dairy farming.

Dairy Scientist: Dairy scientists conduct research and development activities related to dairy farming, including animal breeding, milk quality, and dairy product development. They work in universities, research institutions, and private companies.

Dairy Processing Manager: Dairy processing managers oversee the production and processing of dairy products such as milk, cheese, butter, and yogurt. They are responsible for managing and supervising production workers, ensuring product quality, and maintaining food safety standards.

Dairy Marketing and Sales Manager: Dairy marketing and sales managers are responsible for promoting and selling dairy products to consumers, retailers, and wholesalers. They develop marketing strategies, manage sales teams, and analyse market trends to identify opportunities for growth.

Dairy Quality Control Manager: Dairy quality control managers are responsible for ensuring that dairy products meet quality standards and regulatory requirements. They oversee quality control processes, conduct product testing, and implement corrective actions when necessary.

Therefore, the dairy sector in India offers a wide range of career opportunities for individuals who are interested in working in this field. These career opportunities span various functions, including farming, nutrition, extension, research, processing, marketing, sales, and quality control. With the growing demand for dairy products in India and globally, the dairy sector is expected to continue to offer rewarding and fulfilling career opportunities in the coming years.

# **EXERCISE**

# A) FILL IN THE BLANKS:

- I. The Indian government launched the Operation Flood program, which aimed to increase \_\_\_\_\_\_and improve the livelihood of small-scale dairy farmers.
- II. \_\_\_\_\_\_ is the largest milk-producing country in the world.
- III. \_\_\_\_\_play a crucial role in the dairy sector as they are responsible for the health and well-being of dairy animals.
- IV. \_\_\_\_\_ and

play an important role in the marketing and distribution of milk.

V. \_\_\_\_\_\_ are responsible for ensuring

that dairy products meet quality standards.

# **B) SHORT ANSWER TYPE QUESTION:**

- 1. Name five top milk-producing states of India.
- 2. What does NPBBDD stands for?
- 3. What is the aim of RGM?
- 4. Name two cooperative societies that are major players in the milk production sector in India.
- 5. What does DIDF stands for?

# C) STATE TRUE OR FALSE:

 Dairy quality control managers are responsible for ensuring that dairy products meet quality standards and regulatory requirements.

- 2. Dairy scientists do not conduct research and development activities related to dairy farming, including animal breeding, milk quality, and dairy product development.
- 3. Dairy nutritionists are not responsible for creating and implementing nutrition programs for dairy animals.
- 4. Veterinary services play a crucial role in the dairy sector as they are responsible for the health and well-being of dairy animals

# D) ANSWER THE FOLLOWING QUESTIONS:

- 1. What was the scenario of dairy farming sector in India before independence?
- 2. What is the importance of dairy farming in India? Explain.
- 3. How modern technologies will increase employment in rural areas?
- 4. Give a note on milk production ion India.
- 5. Explain the government initiatives taken in India for dairy farming sector.
- 6. How is government initiatives and private participation important in Dairy farming?
- 7. Write in brief about the career opportunities in the dairy farming sector.

# **UNIT 2 : BREEDS OF DAIRY ANIMALS**

A breed is a specific group of domestic animals or plants that have certain distinctive characteristics that distinguish them from other groups. In the context of animal breeding, a breed typically refers to a group of animals that share a common ancestry and are bred for specific traits, such as milk production, or physical appearance. Breeds are often developed through selective breeding over many generations, with the goal of producing animals that are well-suited to a particular environment or purpose. Different breeds may have different physical characteristics, such as size, shape, coat colour and temperament, and may be better suited for different types of farming or production systems. In agriculture, the use of specific breeds has become an important tool for increasing productivity, improving the quality of products, and adapting to changing environmental conditions. India is home to a diverse range of dairy breeds, each with its unique characteristics and qualities. These breeds are well-adapted to the varied climatic conditions and agricultural practices prevalent in different parts of the country.



# Session 1: Different cow breeds (Indigenous and exotic breeds)

Indigenous breeds are those that are native to a particular region or country and have evolved over time in response to the local environmental conditions, cultural practices, and economic needs of the local population. Indigenous breeds are often well adapted to the local climate, soil, vegetation, and pests, and have developed resistance to local diseases and parasites. They may also have other desirable traits, such as high milk production, docility, or ease of management. Examples of indigenous breeds of cows in India include the Gir, Sahiwal, and Red Sindhi.

Exotic breeds, on the other hand, are those that have been imported from other countries or regions and may have different genetic traits, physical characteristics, and production capabilities compared to indigenous breeds. Exotic breeds may be introduced to improve the genetic potential of the local population, increase production efficiency, or introduce new traits, such as disease resistance or heat tolerance. Examples of exotic breeds of cows in India include the Holstein Friesian and Jersey, both of which were imported from Europe.

While both indigenous and exotic breeds have their advantages and disadvantages, it is important to maintain a balance between them to ensure genetic diversity and reduce the risk of genetic erosion or loss. Indigenous breeds are important for preserving local biodiversity, traditional knowledge, and cultural heritage, while exotic breeds can help improve production efficiency and economic viability. A balanced approach to breeding and management is essential for sustainable and equitable development of the livestock sector.

# **Common Indigenous breeds of cow**

India is home to a diverse array of indigenous cow breeds that have adapted to different agro-climatic conditions, cultural traditions, and economic needs of the local population. Here are some of the most common indigenous breeds of cows found in India:

Gir: The Gir breed is known for its high milk yield, docility, and adaptability to hot and humid climates. It is native to the Gir forest region of Gujarat and is often used for milk production.





# Sahiwal: The Sahiwal breed

is known for its hardiness, heat tolerance, and disease resistance. It is native to the Punjab region of India and Pakistan and is often used for milk production.

Red Sindhi: The Red Sindhi breed is known for its high milk production, fertility, and adaptability to arid and semi-arid regions. It is native to the Sindh province of Pakistan and is often used for milk production.





Tharparkar: The Tharparkar breed is known for its hardiness, heat tolerance, and resistance to tick-borne diseases. It is native to the Thar desert region of Rajasthan and is often used for milk production.

Hariana: The Hariana breed is known for its hardiness, high milk production, and ability to thrive in hot and humid climates. It is native to the Haryana region of northern India and is often used for milk and draft power.

Ongole: The Ongole breed is known for its muscular build, endurance, and strength. It is native to the Andhra Pradesh region of southern India and is often used for draft power.

These are just a few examples of the many different indigenous breeds of cows found in India. Each breed has its unique traits and advantages, and the choice of breed depends on the specific requirements and priorities of the local farmers and stakeholders.

# Common exotic breeds of cow reared in India

India also has a number of exotic breeds of cows that have been imported from other countries for their desirable traits in milk production, adaptability to different climatic conditions, and disease resistance. Here are some of the most common exotic breeds of cows reared in India:



Holstein Friesian: The Holstein Friesian breed is known for its high milk production, particularly in cooler climates. It originated in the Netherlands and is often used in commercial dairy farming in India.

Jersey: The Jersey breed is known for its high butterfat content in milk, which makes it ideal for producing cheese, butter, and cream. It originated in the Channel Islands and is often used in small-scale dairy farming in India.





Brown Swiss: The Brown Swiss breed is known for its high milk quality and adaptability to a wide range of climatic conditions. It originated in Switzerland and is often used for commercial dairy farming in India.

Ayrshire: The Ayrshire breed is known for its hardiness, adaptability to different climates, and good milk production. It originated in Scotland and is often used for commercial dairy farming in India.



Guernsey: The Guernsey breed is known for its rich and creamy milk, high butterfat content, and adaptability to different climates. It originated in the Channel Islands and is often used in small-scale dairy farming in India. Crossbred cows: Crossbreeding of indigenous and exotic breeds is common in India to improve milk production, disease resistance, and adaptability to local conditions. For example, the Holstein Friesian and Jersey breeds are often crossed with indigenous breeds such as the Sahiwal or Gir to produce high-yielding crossbred cows.

These are just a few examples of the many exotic breeds of cows reared in India. The choice of breed depends on the specific requirements and priorities of the local farmers and stakeholders, as well as the availability of resources such as feed, water, and veterinary care.

# **EXERCISE**

# A) FILL IN THE BLANKS:

- 1. A breed typically refers to a group of animals that share a \_\_\_\_\_\_.
- In agriculture, the use of specific breeds has become an important tool for \_\_\_\_\_\_, improving \_\_\_\_\_\_ and

adapting to changing \_\_\_\_\_\_.

- Indigenous breeds are those that are \_\_\_\_\_\_ to a particular region or country.
- 4. A balanced approach to breeding and management is essential for sustainable and \_\_\_\_\_\_ of the livestock sector.
- 5. . Each breed has its \_\_\_\_\_\_ and \_\_\_\_\_.

# B) STATE TRUE AND FALSE:

- 1. Breeds are often developed through selective breeding over many generations, with the goal of producing animals that are well-suited to a particular environment or purpose.
- 2. Indigenous breeds are not important for preserving local biodiversity, traditional knowledge, and cultural heritage.
- 3. The Gir breed is known for its hardiness, heat tolerance, and disease resistance.

4. The Jersey breed is known for its high butterfat content in milk.

# C) ANSWER THE FOLLOWING QUESTIONS:

- 1. State the difference between indigenous breeds and exotic breeds.
- 2. Give a note on different indigenous breeds of India.
- 3. Give a note on exotic breeds in India.
- 4. How is use of specific breeds important in agriculture?

# Session 2: Different body parts of cow and buffalo

Cows and buffaloes are domesticated animals that are widely used for milk as well as for draft power and other agricultural purposes. Here are some of the different body parts of cows and buffaloes:

Head: The head of a cow or buffalo includes the skull, brain, eyes, ears, nose, mouth, and tongue. The mouth contains teeth for chewing and the tongue is used for licking and grasping food.

Neck: The neck of a cow or buffalo connects the head to the body and contains muscles and vertebrae that allow for movement and flexibility.

Shoulders: The shoulders of a cow or buffalo are the upper part of the front legs and are important for supporting the weight of the animal and providing leverage for pulling and pushing.

Chest: The chest of a cow or buffalo includes the ribcage and breastbone and contains the heart, lungs, and other vital organs.

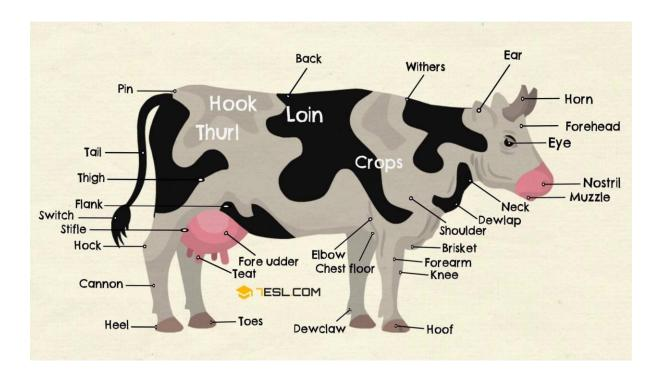
Abdomen: The abdomen of a cow or buffalo contains the digestive system, including the stomach, intestines, liver, and pancreas, as well as the reproductive system and urinary tract.

Udder: The udder of a cow or buffalo is the mammary gland that produces milk and is located between the hind legs.

Hindquarters: The hindquarters of a cow or buffalo include the hips, thighs, and hind legs and are important for locomotion and balance.

Tail: The tail of a cow or buffalo is used for swatting insects and flies and for communication with other animals.

These are some of the main body parts of cows and buffaloes. The different parts have different functions and are important for the overall health and productivity of the animal.



# **EXERCISE**

# A) FILL IN THE BLANKS:

- 1. \_\_\_\_\_are domesticated animals that are widely used for milk as well as for draft power and other agricultural purposes.
- The shoulders of a cow or buffalo are the \_\_\_\_\_\_ of the front legs.
- The udder of a cow or buffalo is the \_\_\_\_\_\_ that produces milk.
- 4. The tail of a cow or buffalo is used for \_\_\_\_\_\_.

5.	The neck of a cow or buffalo connects the	_ to the
	body and contains and	that
	allow for movement and flexibility	
6.	The chest of a cow or buffalo includes the	and
	breastbone and contains the,	, and
	other vital organs.	
7.	The hindquarters of a cow or buffalo include the hips,	,

and \_\_\_\_\_ legs and are important for \_\_\_\_\_.

#### **B) STATE TRUE OR FALSE:**

- 1. The abdomen of a cow or buffalo contains the digestive system.
- 2. The head of a cow or buffalo does not include the skull, brain, eyes, ears, nose, mouth, and tongue.
- 3. The shoulders of a cow or buffalo are important for supporting the weight of the animal and providing leverage for pulling and pushing.
- 4. The neck of a cow or buffalo contains muscles and vertebrae that allow for movement and flexibility.

#### C) ANSWER THE FOLLOWING QUESTION:

- 1. Write briefly about head, neck, shoulders of a cow.
- 2. Give a note on chest, abdomen. udder, hindquarters and tail of a cow
- 3. Draw a figure of a cow and mark its body parts.

# **UNIT 3 : LIVESTOCK HOUSING SYSTEM -I**

Animal housing or livestock housing refers to the structures and facilities that are designed and built to provide shelter, protection and a safe living environment for domesticated animals. Animal housing is an essential component of modern agriculture, and it plays a critical role in ensuring animal health and welfare, as well as productivity and efficiency.

The primary objective of animal housing is to provide a comfortable and safe environment for the animals, which includes adequate space, ventilation, lighting and temperature control. The type of animal housing that is used depends on the species and size of the animals as well as the specific requirements for their health, growth and production.



In addition to providing a safe and comfortable living space for the animals, animal housing also facilitates management practices, such as feeding, watering, cleaning, and handling. Proper management practices are essential for maintaining animal health and welfare, as well as ensuring maximum productivity and efficiency.

Animal housing can take many forms, ranging from simple shelters to complex barns and buildings. The design and construction of animal housing must consider various factors, such as climate, topography, and availability of resources, as well as the specific needs of the animals.

Animal housing is a critical component of modern agriculture, and it plays a vital role in ensuring the health and welfare of domesticated animals, as well as maximizing productivity and efficiency.



Here are some of the basic amenities that are needed in animal housing:

- 1. Adequate space: Animals need sufficient space to move around, stand, and lie down comfortably. The amount of space required depends on the type and size of animal.
- 2. Ventilation: Proper ventilation is important to provide fresh air and remove moisture, dust, and odour. Adequate ventilation can help prevent respiratory problems and improve overall animal health.
- 3. Lighting: Lighting is important for animal health and welfare, as it helps regulate their circadian rhythms and supports reproductive cycles and growth. Natural lighting is preferred, but artificial lighting can also be used to supplement natural light.
- 4. Temperature control: Animals need to be kept at a comfortable temperature, depending on their species and the environmental conditions. This can be achieved through proper insulation, heating, or cooling systems.
- 5. Clean water and feed: Animals need access to clean water and adequate amounts of nutritious feed to maintain their health and productivity. Water and feed systems should be easily accessible, clean, and well-maintained.

- 6. Waste management: Proper waste management is essential to prevent environmental pollution and reduce the risk of disease transmission. Livestock housing should be designed to collect and manage animal waste, such as manure, in an efficient and sanitary manner.
- 7. Bedding: Bedding materials can help keep animals clean, dry, and comfortable. The type of bedding used depends on the animal species and the local availability of materials.
- 8. Security and safety: Livestock housing should be designed to provide security and safety for the animals and the people who work with them. This includes fencing, gates, and locks to prevent unauthorized access, and emergency exits and fire suppression systems to prevent and manage emergencies.

Proper planning and design of animal housing can help ensure a healthy and productive environment for the animals and the people who work with them.

# Session 1: Different types of animal housing

There are several types of livestock housing systems that are used in animal husbandry, depending on the type of animal, production goals, and environmental conditions. Here are some of the most common types of livestock housing:

**Barns:** Barns are enclosed structures that provide shelter and protection from the elements. They can be made of various materials, such as wood, concrete, or metal, and can be designed to accommodate different types of livestock, such as cows, pigs, or chickens. Barns may also have features such as feeders, waterers, and ventilation systems to provide a comfortable environment for the animals.

**Pasture-based systems:** Pasture-based systems allow animals to graze on open fields and pastures, rather than being confined to an enclosed structure. This system is often used for grazing animals, such as cows, sheep, and goats, and can provide a natural and healthy environment for the animals.

**Feedlots:** Feedlots are specialized facilities that are designed for finishing and fattening livestock, such as cattle or pigs. These facilities provide a high-density environment and are designed to maximize feed efficiency and weight gain.

However, they can be controversial due to concerns about animal welfare and environmental impacts.

**Free-range systems:** Free-range systems provide animals with access to outdoor areas, but also have indoor housing available for shelter and protection. This system is often used for poultry and egg production, and can provide a balance between animal welfare and production efficiency.

**Open housing systems:** Open housing systems provide animals with outdoor access and shelter, but do not have walls or barriers. This system is often used for pigs and can provide a natural and comfortable environment for the animals.

**Individual stalls or pens:** Individual stalls or pens are used for animals that require individual housing, such as dairy cows or breeding animals. These stalls or pens are designed to provide a comfortable and secure environment for the animal, with features such as feeders, waterers, and bedding.



**Aviaries:** Aviaries are used for housing birds, such as chickens or turkeys, and provide a multi-level, open-air environment with perches and nesting areas.

**Aquaculture systems:** Aquaculture systems are used for housing aquatic animals, such as fish or shrimp, and can include tanks, raceways, or ponds.

Overall, the type of livestock housing system used depends on a variety of factors, including the type of animal, climate, and production goals. Proper planning and design of livestock housing systems can help ensure a healthy and productive environment for the animals and the people who work with them.

# **EXERCISE**

#### A) FILL IN THE BLANKS:

- Animal housing or livestock housing refers to the \_\_\_\_\_\_ and facilities that are designed and built to provide \_\_\_\_\_\_\_, protection, and a safe living environment for \_\_\_\_\_\_ animals.
- The primary objective of animal housing is to provide a \_\_\_\_\_\_ and safe environment for the animals.
- The type of animal housing that is used depends on the \_\_\_\_\_ and size of the \_\_\_\_\_.
- The design and construction of animal housing must consider various factors, such as \_\_\_\_\_\_, \_\_\_\_, and availability of \_\_\_\_\_\_.
- Proper management practices are essential for maintaining animal health and \_\_\_\_\_\_.
- 6. \_\_\_\_\_ systems allow animals to graze on open fields.
- Feedlots are specialized facilities that are designed for \_\_\_\_\_ and fattening livestock.

#### **B) GIVE SHORT ANSWERS:**

- 1. What is a livestock housing?
- 2. What is the primary objective of animal housing?
- 3. What factors are important in construction of animal housing?
- 4. What are feedlots?

- 5. What are aviaries?
- 6. What are barns?
- 7. What is aquaculture system?

# C) STATE TRUE OR FALSE:

- 1. Animal housing can take many forms, ranging from simple shelters to complex barns and buildings.
- 2. Individual stalls or pens are used for animals that require individual housing.
- 3. Livestock housing should be designed to provide security and safety for the animals.
- 4. Pens are used for animals that does not require individual housing.

# D) ANSWER THE FOLLOWING QUESTIONS:

- 1. Why animal housing is important?
- 2. Explain different type of animal housing.
- 3. Write a note on different types of livestock housing?
- 4. What safety and security measures should be taken in building a livestock housing?
- 5. State the differences between pasture bases system and open housing system.

# Session 2: Equipment and machinery in an animal housing

There are various types of equipment and machinery used in animal housing systems to provide a safe, healthy, and productive environment for the animals. Here are some of the common equipment and machinery used in livestock housing:

a. Feeding equipment: This includes feeders and waterers, which are designed to provide a consistent supply of feed and water to the animals. Feeders and waterers can be automatic or manual, and can be designed for specific animal species, such as cattle, pigs, or chickens.



- b. Ventilation systems: These systems are designed to provide fresh air and remove excess moisture, heat, and odour from the animal housing environment. Ventilation systems can include fans, air inlets, and exhaust fans, and can be designed to regulate temperature and humidity levels.
- c. Lighting systems: Proper lighting is essential for animal health and productivity. Lighting systems can include natural lighting, artificial lighting, or a combination of both, and can be designed to provide specific light wavelengths to support animal growth and reproduction.
- d. Manure handling equipment: Proper manure management is essential to prevent environmental pollution and reduce the risk of disease transmission. Manure handling equipment includes systems for collecting, storing, and removing manure, such as manure pits, pumps, and spreaders.
- e. Bedding equipment: Bedding equipment is used to provide a comfortable and clean environment for the animals. This can include equipment for spreading, levelling, and removing bedding materials, such as straw, wood chips, or sawdust.



- f. Cleaning equipment: Animal housing systems need to be regularly cleaned to maintain hygiene and prevent the spread of disease. Cleaning equipment includes pressure washers, scrubbers, and sanitizing equipment.
- g. Heating and cooling systems: In extreme climates, heating and cooling systems can be used to maintain a comfortable temperature for the animals. This can include heaters, air conditioners, and ventilation systems.

 Handling equipment: Handling equipment is used to move animals safely and efficiently within the housing system or to transport them to other locations. Handling equipment can include gates, chutes, and loading ramps.

Overall, equipment and machinery in animal housing systems are designed to support animal health and welfare, while also maximizing productivity and efficiency. Proper maintenance and operation of this equipment is essential to ensure a safe and healthy environment for the animals and the people who work with them.

# Essential provisions needed in a dairy farm

Dairy farming requires careful planning and management to ensure the health and welfare of the cows, as well as the productivity and profitability of the farm. Adequate provisions need to be in place to ensure that the cows are well-fed, healthy, and comfortable, which leads to the production of high-quality milk. Some of the essential provisions needed in a dairy farm are as follows:

- **a.** Land and Buildings: A dairy farm requires adequate land and buildings to house cows, store feed, and manure. The land should have good quality soil and access to water sources.
- **b. Cattle Breeds:** Dairy farms need high-yielding dairy breeds of cattle like Holstein Friesian, Jersey, Brown Swiss, and Guernsey.
- c. Feeds and Fodder: Dairy cows require a balanced diet with adequate nutrients like proteins, energy, and minerals for milk production. The feed can consist of silage, hay, grass, and grains.



- **d. Water:** Adequate supply of clean water is necessary for the cows to maintain their body temperature, digestion and milk production.
- e. Milking Equipment: Dairy farms need milking equipment like milking machines, milk cans, and milk storage tanks for efficient milking and milk storage.



- **f. Cooling and Heating Systems:** Proper ventilation, heating and cooling systems are necessary for maintaining a comfortable environment for cows.
- **g. Health Management:** Regular health check-ups, vaccination, and treatment facilities are necessary for maintaining the health of cows.
- **h. Manure Management:** Manure from dairy cows can be recycled as fertilizer for crops, but proper manure management is necessary to prevent environmental pollution.
- **i. Labour:** Skilled labour is required to manage the day-to-day operations of the dairy farm, such as feeding, milking, and cleaning.
- **j. Transportation:** Transportation is necessary for moving cows, feed, and milk to and from the dairy farm.

# **EXERCISE**

#### A) FILL IN THE BLANKS:

 Equipment and machinery used in animal housing systems to provide a \_\_\_\_\_, and \_\_\_\_\_environment for the animals.

2. Feeders and waterers can be \_\_\_\_\_\_ or \_\_\_\_\_\_ .

- **3.** Proper \_\_\_\_\_\_ management is essential to prevent environmental pollution.
- 4. Transportation is necessary for moving \_\_\_\_\_, \_\_\_\_,

and \_\_\_\_\_\_ to and from the dairy farm.

- Dairy farming requires careful \_\_\_\_\_\_ and \_\_\_\_\_ to ensure the health and welfare of the cows.
- **6.** Dairy farms need \_\_\_\_\_\_ dairy breeds of cattle.
- Handling equipment can include \_\_\_\_\_, \_\_\_\_, and \_\_\_\_\_\_, ramps.

#### **B) STATE TRUE OR FALSE:**

1. Animal housing systems need to be regularly cleaned to maintain hygiene.

- 2. Adequate supply of clean water is not necessary for the cows to maintain their body temperature, digestion and milk production.
- 3. Skilled labour is not required to manage the day-to-day operations of the dairy farm.
- 4. Bedding equipment is used to provide a comfortable and clean environment for the animals.

#### C) SHORT ANSWER TYPE QUESTIONS:

- 1. What is a ventilation system?
- 2. Name three high yielding cattle breeds.
- 3. Why proper manure management system is important?
- 4. What does feeds and fodders made of?

#### D) ANSWER THE FOLLOWING QUESTIONS:

- 1. Explain the common equipment and machinery used in livestock housing.
- 2. What are the essential provisions needed in a dairy farm?
- 3. What is manure management? How it is important?
- 4. Why are equipment and machinery in animal housing systems designed?
- 5. Why is ventilation system important?
- 6. Write the importance of lighting system.

# Session 3: The routine activities at a dairy farm

Routine activities are regular and repetitive tasks or actions that are performed on a regular basis as part of a normal schedule. They can vary depending on the context, but in general, routine activities are those that are performed daily, weekly, or monthly to maintain a certain level of productivity or efficiency.

Few routine activities that take place at a dairy farm are listed below:

Milking cows: Milking cows is one of the most important activities on a dairy farm. It is usually done twice a day, early in the morning and late in the afternoon. The cows are brought into the milking parlour, where they are milked using milking machines. Feeding: Cows need a balanced diet to produce milk, so feeding them is an important daily activity. They are usually fed a combination of hay, silage, and grain.

Cleaning: Keeping the barns and milking parlour clean is important for the health of the cows and the quality of the milk. This includes cleaning and disinfecting the floors, walls, and equipment.

Breeding: Dairy farmers need to breed their cows to maintain their herds. This involves selecting a bull or using artificial insemination to impregnate the cows.

Health care: Dairy farmers need to take care of the health of their cows to ensure they produce high-quality milk. This includes vaccinations, deworming, and treating illnesses and injuries.

Manure management: Cows produce a lot of manure, which needs to be managed properly. This includes collecting and storing the manure, and applying it to fields as fertilizer.

Record-keeping: Dairy farmers need to keep detailed records of their cows' milk production, health, and breeding. This helps them make informed decisions about their herd management.

Marketing: Dairy farmers need to find buyers for their milk, whether it be through a cooperative, processor, or direct sales to consumers. This involves networking and building relationships with potential buyers.

# Daily routine schedule of a medium sized dairy farm

The daily routine schedule of a medium-sized dairy farm can vary depending on the specific needs of the cows and the operations of the farm. However, here is a general outline of the activities that may be included:

**4:00-5:00 am:** Start the day by milking the cows in the milking parlour. Cows are typically milked twice a day, with the first milking taking place early in the morning.

**5:00-6:00 am:** Clean the barns and milking parlour to ensure that the cows have a clean and healthy living environment.

**6:00-7:00 am:** Feed the cows with a balanced diet of hay, silage, and grain.

**7:00-8:00 am:** Check the cows' health and treat any cows that need medical attention, such as administering vaccinations, deworming, or treating illnesses and injuries.

**8:00-9:00 am:** Collect and store the manure, and apply it to fields as fertilizer.

**9:00-10:00 am:** Attend to any administrative tasks, such as keeping detailed records of the cows' milk production, health, and breeding, and making sure that the farm's financial and legal affairs are in order.

**10:00-11:00 am:** Conduct any necessary maintenance work on the farm equipment, such as repairing or replacing parts.

11:00 am-12:00 pm: Take a lunch break.

**12:00-1:00 pm:** Continue with any maintenance work that needs to be done, or attend to any other necessary tasks.

**1:00-2:00 pm:** Check on the cows and monitor their behaviour and overall health.

**2:00-3:00 pm:** Feed the cows for the second time of the day.

**3:00-4:00 pm:** Attend to any additional administrative tasks that need to be done, such as ordering supplies or making phone calls.

**4:00-5:00 pm:** Milk the cows for the second time of the day.

**5:00-6:00 pm:** Clean the barns and milking parlour again, and prepare everything for the next day.

**6:00-7:00 pm:** Finish up any remaining tasks, and then head home for the day.

# **EXERCISE**

# A) FILL IN THE BLANKS:

- 1. \_\_\_\_\_ are regular and repetitive tasks or actions that are performed on a regular basis.
- Keeping the barns and \_\_\_\_\_\_ clean is important for the health of the cows.
- 3. Dairy farmers need to take care of the health of their cows to ensure they produce
- Dairy farmers need to \_\_\_\_\_\_ their cows to maintain their herds.
- Dairy farmers need to keep detailed records of their cows' milk production, \_\_\_\_\_\_, and \_\_\_\_\_.
- 6. \_\_\_\_\_ is one of the most important activities

on a dairy farm.

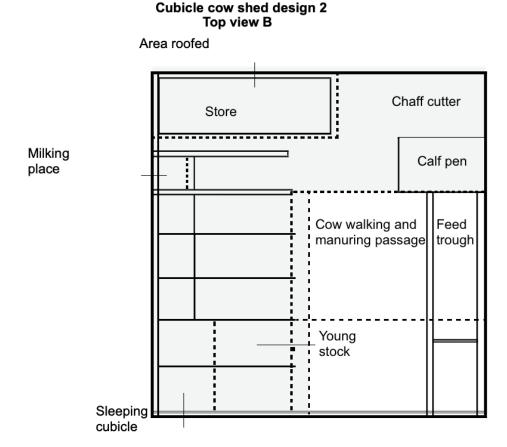
# B) STATE TRUE OR FALSE.

- The daily routine schedule of a medium-sized dairy farm can vary depending on the specific needs of the cows and the operations of the farm.
- 2. Dairy farmers do not need to find buyers for their milk.
- 3. Cows need a balanced diet to produce milk.
- 4. Dairy farmers need to take care of the health of their cows to ensure they produce high-quality milk.

# C) ANSWER THE FOLLOWING QUESTIONS:

- 1) Explain the routine activities that takes place in a dairy farm.
- 2) Why do dairy farmers need to find buyers for their milk?
- 3) Why is it important to keep records?
- 4) Write the importance of healthcare and milking cows in a dairy farm.
- 5) **Draw a flowchart of a** daily routine schedule of a medium sized dairy farm.

# **UNIT 4 : LIVESTOCK HOUSING SYSTEM -II**



# Session 1: Layout of Animal Housing

The layout of animal housing can vary depending on the type of animal being housed and the specific needs of the animals. However, there are some general principles that can be followed to ensure that animal housing is safe, comfortable, and functional. Here are some key considerations for the layout of animal housing:

Space requirements: Animals need enough space to move around comfortably and to engage in natural behaviours. The amount of space required will depend on the size and breed of the animal, as well as the specific activities they will be engaged in. For example, cows need more space than chickens, and animals that are kept in confinement will require more space than those that are allowed to roam freely. Environmental control: The temperature, humidity, and air quality inside the animal housing should be carefully controlled to ensure the health and comfort of the animals. This may involve the use of ventilation systems, heating or cooling equipment, and lighting systems.

Lighting: Animals require adequate lighting to see and engage in natural behaviours. The amount and type of lighting needed will depend on the animal's specific needs and the activities they will be engaged in.

Feed and water access: Animals need regular access to food and water. The layout of animal housing should ensure that feed and water sources are easily accessible and that animals are able to eat and drink without competition.

Waste management: Animal housing should be designed to facilitate the management of waste and prevent the accumulation of faeces and urine, which can lead to disease and other health problems. This may involve the use of specialized flooring or bedding materials, as well as the use of waste removal systems.

Safety and security: Animal housing should be designed to protect the animals from predators and other threats, as well as to prevent escape. This may involve the use of fencing, gates, and other barriers.

Overall, the layout of animal housing should be designed to meet the specific needs of the animals being housed, while also ensuring their health, safety, and comfort.

# Important sections of a large Dairy farm

A large dairy farm is a commercial dairy operation that typically has a herd of hundreds or even thousands of cows. The scale of production is much larger than a small or medium-sized dairy farm, and the operation is generally more specialized and mechanized. A large dairy farm is a complex and highly specialized operation that requires a significant investment in technology, equipment, and infrastructure. The focus is on maximizing milk production and efficiency, while also ensuring the health and welfare of the cows and the sustainability of the farm. A large dairy farm can have several important sections that work together to ensure the smooth and efficient functioning of the farm. Here are some of the important sections of a large dairy farm:

Milking parlour: This is where the cows are milked, typically twice a day. The milking parlour may include milking machines, stalls for the cows, and a milk storage tank.

Barns: The barns provide shelter for the cows and are designed to meet their specific needs. They may include areas for feeding, bedding, and exercise, as well as areas for storing feed and other supplies.



Pasture: Large dairy farms may have pasture areas where cows can graze and exercise. These areas may be fenced in and managed to ensure the health and safety of the cows.

Feed storage and processing: Dairy farms need to store and process large amounts of feed, including hay, silage, and grain. Feed storage areas may include silos, bins, and other storage facilities.

Manure management: Large dairy farms produce large amounts of manure, which needs to be properly managed to prevent environmental pollution and ensure the health and safety of the cows. Manure management systems may include storage facilities, composting areas, and waste removal systems.

Administrative offices: Dairy farms need to keep detailed records of their operations, including milk production, cow health, and financial transactions. Administrative offices may include areas for record-keeping, as well as space for managing employee and supplier relationships.

Equipment maintenance and repair: Dairy farms rely on a wide range of equipment, including tractors, milking machines, and feeding systems. A dedicated area for equipment maintenance and repair is essential for keeping the farm running smoothly.

Research and development: Large dairy farms may also have dedicated research and development areas where they can experiment with new technologies, practices, and breeding programs to improve the health and productivity of their cows.

Overall, each section of a large dairy farm plays a vital role in ensuring the success and sustainability of the farm.

# **EXERCISE**

# A) FILL IN THE BLANKS:

- Animals need enough space to move around comfortably and to engage in \_\_\_\_\_.
- 2. The \_\_\_\_\_\_, \_\_\_\_, and

inside the animal housing should be carefully controlled to ensure the health and comfort of the animals.

- 3. Animals need regular access to \_\_\_\_\_\_ and \_\_\_\_\_.
- 4. The focus is on \_\_\_\_\_\_ milk production and \_\_\_\_\_\_.
- 5. Dairy farms rely on a wide range of \_\_\_\_\_.

6.	The barns	provide	for t	he cows.
υ.	The builds	provide.	101 (.	IIC COW5.

## **B) STATE TRUE OR FALSE:**

- 1. The amount and type of lighting needed will depend on the animal's specific needs.
- 2. Dairy farms do not rely on a wide range of equipment.
- 3. The layout of animal housing should ensure that feed and water sources are easily accessible.
- 4. A large dairy farm is a complex and highly specialized operation that requires a significant investment in technology.
- 5. Large dairy farms do not produce large amounts of manure.

## C) WRITE SHORT NOTES ON:

- 1. Waste management
- 2. Environmental control
- 3. Safety and security

## D) ANSWER THE FOLLOWING QUESTIONS:

- 1) What are the key considerations for the layout of animal housing?
- 2) State the differences between large dairy farms and small dairy farms.
- 3) Explain the important sections of a large dairy farm.
- 4) Why there is research and development department in large dairy farms?

# UNIT 5 : TRANSFERING DAIRY ANIMALS TO ANOTHER LOCATION

A livestock transfer refers to the movement of livestock from one location to another. This can involve moving animals within a farm, between different farms, or to a market or processing facility. Livestock transfers are a common practice in the livestock industry, as they enable farmers and other stakeholders to manage their herds more effectively and efficiently.

Livestock transfers are regulated by government authorities to ensure the health and welfare of the animals and to prevent the spread of disease. Depending on the type of livestock and the destination of the transfer, there may be specific requirements for animal health testing, transportation, and documentation.



# Session 1: Purpose of Livestock Transfer

The purpose of livestock transfer is to move animals from one location to another for a variety of reasons. Here are some common reasons why livestock may be transferred:

Breeding: Livestock transfer enables farmers to introduce new genetics into their herds, which can improve the overall quality of their livestock. Farmers may transfer breeding animals from other farms or purchase semen or embryos to breed their own animals. Sales: Livestock transfer is an important part of the livestock market. Farmers may transfer animals to markets or processing facilities for sale, which can generate income for their operations. In addition, livestock transfer can enable farmers to sell their animals to buyers in other regions or countries.

Management: Livestock transfer can help farmers manage their herds more effectively. For example, farmers may transfer animals between different pastures or barns to adjust stocking rates or to provide better grazing or shelter. Farmers may also transfer animals to separate them for breeding or to isolate sick or injured animals.

Disease control: Livestock transfer can play an important role in controlling the spread of disease. For example, farmers may transfer animals to quarantine areas if they suspect that the animals have been exposed to a contagious disease. This can prevent the disease from spreading to other animals in the herd or to neighbouring farms.

Climate or environmental conditions: Livestock transfer can help farmers adapt to changing environmental conditions. For example, farmers may transfer animals to areas with better grazing or water availability during times of drought. Similarly, farmers may transfer animals to areas with cooler temperatures during periods of heat stress.

Genetic conservation: Livestock transfer can help preserve rare or endangered breeds of livestock. Farmers may transfer animals between different farms or to dedicated conservation programs to help maintain genetic diversity within the livestock population.

Research: Livestock transfer is an important tool for researchers studying animal behaviour, nutrition, genetics, and other topics. Researchers may transfer animals between different facilities to conduct experiments or to study the effects of different treatments or management practices.

Livestock transfer serves many purposes in the livestock industry, from breeding and sales to management and disease control. By enabling farmers to move their animals to different locations and markets, livestock transfer helps to ensure the health and welfare of the animals, as well as the sustainability of the industry.

# Modes of animal transportation

There are many modes of animal transportation available, each with its own advantages and disadvantages. Farmers and other stakeholders must carefully consider the needs of their animals, the destination of the transportation, and the cost and efficiency of the different modes of transportation before selecting the most appropriate method. Proper handling and transportation are essential to ensure the health and welfare of the animals and to maintain the sustainability of the livestock industry.

Animal transportation is an essential part of the livestock industry. There are many modes of animal transportation available, each with its own advantages and disadvantages. Some of the most common modes of animal transportation are:

Road transport: Road transport is the most common mode of animal transportation. Livestock trailers are used to transport animals from farms to markets, processing facilities, and other locations. These trailers are specially designed to provide adequate space, ventilation, and temperature control for the animals. However, road transport can be stressful for animals, and accidents and delays can occur.



Rail transport: Rail transport is another mode of animal transportation. Livestock are loaded onto specially designed rail cars and transported to markets, processing facilities, and other locations. Rail transport can be more efficient than road transport for long distances, but it can also be more expensive and less flexible.

Air transport: Air transport is used to transport livestock over long distances, such as for international trade. Livestock are loaded into specially designed cargo planes and transported to their destination. Air transport can be faster than other modes of transportation, but it can also be expensive and stressful for animals.

Water transport: Water transport is used to transport livestock by ship or barge. This mode of transportation is often used for livestock that are being exported to other countries. Water transport can be cost-effective for long distances, but it can also be stressful for animals and can require special permits and regulations. Walking: Walking is a traditional mode of animal transportation that is still used in some parts of the world. Livestock are walked from one location to another, usually over long distances. Walking can be less stressful for animals than other modes of transportation, but it can also be time-consuming and require a lot of resources.



Paddock shifting: Paddock shifting is a method of transporting livestock within a farm. Livestock are moved from one paddock to another using temporary fences

or gates. This method can be less stressful for animals than other modes of transportation, but it can also be labour-intensive and require a lot of resources.

# Difficulties faced by livestock during transfer

Livestock transfer can be a stressful experience for animals, particularly if they are being transported over long distances or in unfavourable conditions. Here are some difficulties that livestock may face during transfer:

Dehydration and starvation: Livestock may not have access to food and water during transport, leading to dehydration and starvation. This can cause significant health problems and can even result in death.

Heat stress or hypothermia: Depending on the weather conditions during transport, livestock may be exposed to extreme temperatures that can cause heat stress or hypothermia. This can be particularly problematic for animals that are not accustomed to such conditions.

Physical injuries: During loading and unloading, animals may be injured due to mishandling, slipping, or falling. This can cause physical trauma, which may lead to long-term health problems or even death.

Disease transmission: Livestock can contract and spread diseases during transport, especially if they are traveling with animals from different herds or regions. This can result in significant economic losses for farmers and can also pose a risk to public health.

Psychological stress: Livestock can experience psychological stress due to the unfamiliar and confined environment during transport. This can cause anxiety, aggression, and other behavioural problems that may have long-term effects on the animal's welfare.

It is important to ensure that livestock is transported under appropriate conditions that take into consideration their welfare, and regulations are in place in many countries to ensure that animal transportation is done in a way that minimizes their discomfort and suffering.

## **EXERCISE**

#### A) FILL IN THE BLANKS:

- 1. A \_\_\_\_\_\_ refers to the movement of livestock from one location to another.
- Livestock transfers are regulated by \_\_\_\_\_\_ to ensure the health and welfare of the animals.
- Livestock transfer enables farmers to introduce new \_\_\_\_\_\_ into their herds.
- 4. \_\_\_\_\_\_ is a traditional mode of animal transportation that is still used in some parts of the world.
- 5. \_\_\_\_\_\_ is a method of transporting livestock within a farm
- 6. Livestock can contract and spread \_\_\_\_\_\_ during transport
- Livestock can experience psychological stress due to the unfamiliar and confined environment during \_\_\_\_\_\_.

## **B) STATE TRUE OR FALSE:**

- 1. Livestock can experience psychological stress due to the unfamiliar and confined environment during transport.
- 2. Water transport is a traditional mode of animal transportation,
- 3. Air transport can be faster than other modes of transportation.
- 4. Livestock transfer do not play an important role in controlling the spread of disease.
- 5. Walking can be less stressful for animals.

## C) WRITE SHORT NOTES ON:

- 1. Livestock transport
- 2. Disease control
- 3. Genetic conservation

## D) ANSWER THE FOLLOWING QUESTIONS:

1. What is the purpose of livestock transport? Explain.

- 2. Why is breeding important?
- 3. What are the different modes of animal transfer?
- 4. What factors are responsible for difficulties faced by livestock during transfer?
- 5. What is used to transport animals from farms to markets, processing facilities, and other locations?
- 6. Who regulates livestock transfers?

# UNIT 6 : FFEDING AND WATER ARRANGEMENT FOR LIVESTOCK

Animal feed is any substance or combination of substances that is used to provide nutrition to animals. It is typically given to livestock, poultry, and other domestic animals to supplement their diet and ensure they receive the necessary nutrients to maintain good health and productivity.



Animal feed can be made from a variety of ingredients, including grains, oilseeds, protein meals, minerals, vitamins, and other additives. These ingredients can be combined in different ratios and forms, such as pellets, mash, or supplements, depending on the specific needs of the animal and the type of production system in which it is raised. The use of animal feed is important to ensure the proper growth, development, and overall health of the animals, as well as to support the quality and safety of the products derived from them, such as milk, eggs, and other animal products.

# Session 1: Types of animal feed

There are several types of animal feed that are commonly used to provide nutrition to livestock, poultry, and other domestic animals. Here are some of the most common types of animal feed:

Concentrates: These are feedstuffs that are high in energy and low in fibre, such as grains, oilseeds, and their by-products. Concentrates are typically used to supplement the forage-based diet of ruminant animals, such as cattle, sheep, and goats.



Forages: These are feedstuffs that are high in fibre and lower in energy, such as hay, silage, and pasture grasses. Forages are an important source of nutrition for ruminant animals, as they provide the necessary fibre for proper digestion and maintain good rumen health.



Protein supplements: These are feedstuffs that are high in protein, such as soybean meal, cottonseed meal, and fish meal. Protein supplements are often used to supplement the diets of animals that require more protein than what is provided by their forage or concentrate intake.

Mineral and vitamin supplements: These are feed additives that provide essential minerals and vitamins that may be lacking in the animal's diet. These supplements are typically added to the animal's feed or provided separately in a mineral block or lick.

Additives: These are substances that are added to animal feed to improve its nutritional value or to enhance animal health and performance. Examples of additives include probiotics, prebiotics, enzymes, and growth promoters.

The specific type and composition of animal feed used will depend on the type of animal, its age, weight, production stage, and nutritional requirements.

# Composition of feed and its quality

The composition of animal feed can vary widely depending on the type of animal being fed, its nutritional requirements, and the availability and cost of feed ingredients. However, in general, animal feed is made up of several categories of nutrients, including protein, carbohydrates, fats, vitamins, minerals, and water.

Protein is an essential nutrient for animals, as it is required for the growth and repair of tissues, the production of enzymes and hormones, and the maintenance of a healthy immune system. Protein in animal feed is typically derived from plant or animal sources, such as soybean meal, cottonseed meal, corn gluten meal, fish meal, and poultry meal. Protein can also be provided through forage-based diets, such as pasture grasses and hay. The protein content of animal feed can range from 10% to 30%, depending on the animal's nutritional requirements and production stage.

Carbohydrates are another important nutrient in animal feed, as they provide energy for the animal's metabolism and physical activity. Carbohydrates in animal feed can be derived from grains, such as corn, wheat, and barley, as well as from other sources, such as molasses, sugar beets, and potatoes. The carbohydrate content of animal feed can range from 30% to 70%, depending on the animal's energy requirements and the availability and cost of feed ingredients.

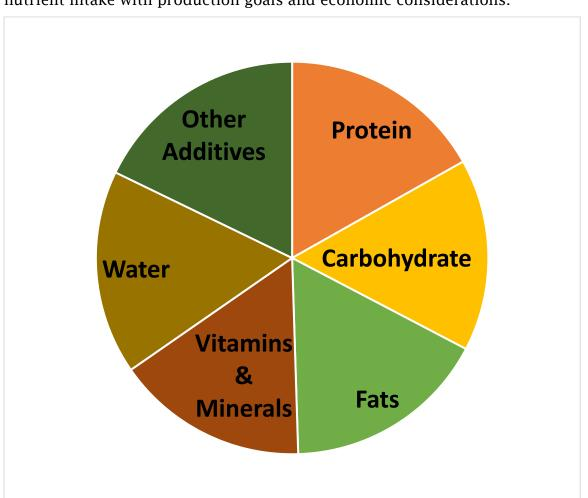
Fats are also an important component of animal feed, as they provide a concentrated source of energy and essential fatty acids that are required for growth and reproduction. Fats in animal feed can be derived from plant sources, such as soybean oil and corn oil, or from animal sources, such as tallow and fish oil. The fat content of animal feed can range from 2% to 15%, depending on the animal's energy requirements and the availability and cost of feed ingredients.

Vitamins and minerals are essential nutrients that are required in small quantities for a wide range of physiological functions, including bone growth, immune function, and enzyme activity. Vitamins in animal feed can be added through vitamin premixes or can be provided naturally through the feed ingredients, such as in the case of vitamin A in green forage. Minerals in animal feed can be provided through mineral premixes or through the inclusion of specific feed ingredients, such as limestone for calcium supplementation. The vitamin and mineral content of animal feed can vary widely depending on the animal's nutritional requirements and the availability and cost of feed ingredients.

Water is also an important component of animal feed, as animals require a constant supply of clean, fresh water for proper digestion, hydration, and temperature regulation. The amount of water required by animals can vary depending on the species, age, weight, and environmental conditions.

In addition to the main categories of nutrients listed above, animal feed can also contain a variety of other additives, such as probiotics, prebiotics, enzymes, antioxidants, and growth promoters. These additives are often included in animal feed to improve the animal's health and performance, enhance nutrient utilization, and reduce the incidence of disease.

It is important to note that the composition of animal feed can vary widely depending on the animal's nutritional requirements and the availability and cost of feed ingredients. As such, feed manufacturers and nutritionists must carefully



formulate animal diets to meet the specific needs of each animal and to balance nutrient intake with production goals and economic considerations.

# Quality of Animal feed

The quality of animal feed is a critical factor in ensuring the health and productivity of livestock, poultry, and other domestic animals. Good quality animal feed should provide a balanced and complete diet that meets the animal's nutritional requirements, is free from harmful contaminants, and is palatable and digestible.

Here are some of the key factors that contribute to the quality of animal feed:

Nutrient content: Good quality animal feed should provide the correct balance of nutrients, including protein, carbohydrates, fats, vitamins, and minerals, to meet the animal's specific nutritional needs. The nutrient content of animal feed should be based on sound nutritional principles and should be adjusted as necessary to account for factors such as animal age, weight, production stage, and environmental conditions.

Ingredient quality: The quality of the ingredients used in animal feed is a critical factor in determining the quality of the final product. Feed ingredients should be sourced from reliable and reputable suppliers, and should be free from contaminants such as mold, toxins, and harmful bacteria. Ingredients should also be properly stored and handled to maintain their quality and freshness.

Palatability: Animals are more likely to consume feed that is palatable and appetizing. Good quality animal feed should be formulated to provide a balanced and appealing taste, texture, and aroma that will encourage animals to eat and maintain their appetite.

Digestibility: The digestibility of animal feed is a measure of how efficiently the animal's digestive system can break down and absorb the nutrients in the feed. Good quality animal feed should be highly digestible, meaning that a high proportion of the nutrients in the feed are absorbed by the animal and used for growth, maintenance, and other physiological functions.

Safety: Animal feed should be free from harmful contaminants such as mycotoxins, heavy metals, pesticides, and other chemicals that can pose a risk to animal health and safety. Feed manufacturers should implement strict quality control measures to ensure that feed products meet regulatory standards and are safe for animal consumption.

Consistency: The quality of animal feed should be consistent from batch to batch to ensure that animals receive a consistent and balanced diet over time. Feed manufacturers should implement quality assurance programs and testing protocols to ensure that feed products meet the required nutrient specifications and other quality criteria.

In summary, the quality of animal feed is a critical factor in ensuring the health and productivity of livestock, poultry, and other domestic animals. Good quality animal feed should provide a balanced and complete diet that meets the animal's nutritional requirements, is free from harmful contaminants, and is palatable and digestible.

# Assessing the overall quality of the feed

Assessing the overall quality of animal feed involves evaluating several key factors that contribute to its nutritional value, safety, and effectiveness in meeting the needs of the animal. Here are some common methods used to assess the overall quality of animal feed:

Laboratory analysis: Laboratory analysis is a useful tool for assessing the nutrient content, digestibility, and safety of animal feed. Samples of the feed can be sent to a certified laboratory for analysis of key parameters such as protein, fat, fibre, vitamins, minerals, moisture content, and presence of contaminants such as mycotoxins, pesticides, and heavy metals.

Animal performance: Another important method for assessing the quality of animal feed is by observing the performance and health of animals that are consuming the feed. This can involve monitoring factors such as feed intake, growth rate, milk production, egg production, and overall health of the animals.

Palatability testing: Palatability testing is used to evaluate how well animals accept and consume a particular feed. This involves offering the feed to animals and observing their response, including factors such as smell, taste, and texture.

Feed label analysis: Feed labels provide important information about the composition and nutrient content of animal feed. Careful analysis of the feed label can help to ensure that the feed meets the specific nutritional needs of the animal and is free from harmful contaminants.

Supplier reputation: The reputation and track record of the supplier can be an important indicator of the quality of animal feed. Reliable and reputable suppliers are more likely to provide high-quality feed that meets regulatory standards and is safe for animal consumption.

In summary, assessing the overall quality of animal feed requires careful evaluation of key factors such as nutrient content, safety, digestibility, and palatability. By using a combination of laboratory analysis, animal performance monitoring, feed label analysis, and supplier reputation assessment, it is possible

to ensure that animals receive the highest quality feed that meets their specific nutritional needs and supports their health and productivity.

# **EXERCISE**

## A) FILL IN THE BLANKS:

- Animal feed is any substance or combination of substances that is used to provide \_\_\_\_\_\_ to animals.
- **2.** \_\_\_\_\_ provide important information about the composition and nutrient content of animal feed.
- **3.** \_\_\_\_\_\_ is a useful tool for assessing the nutrient content, digestibility, and safety of animal feed.
- Animal feed should be free from harmful contaminants such as mycotoxins, \_\_\_\_\_\_ and pesticides.
- **5.** The quality of \_\_\_\_\_\_ is a critical factor in ensuring the health and productivity of livestock, poultry, and other domestic animals.
- 6. The digestibility of animal feed is a measure of how efficiently the animal's \_\_\_\_\_\_ can break down and

absorb the nutrients in the feed.

7. \_\_\_\_\_\_ and \_\_\_\_\_ are essential

nutrients that are required in small quantities.

## **B) STATE TRUE OR FALSE:**

- 1. Animal feed is any substance or combination of substances that is used to provide nutrition to animals.
- 2. Water is not an important component of animal feed.
- 3. The fat content of animal feed can range from 2% to 15%.
- 4. Good quality animal feed should not be highly digestible.
- 5. Good quality animal feed should provide a balanced and complete die

## C) SHORT ANSWER TYPE QUESTION:

- 1. What is animal feed?
- 2. What ingredients are added in animal feed?
- 3. What is the use of concentrates?
- 4. What are forages?
- 5. Give two examples of additives.

## D) ANSWER THE FOLLOWING QUESTIONS:

- 1. What are the different types of animal feed?
- 2. Why carbohydrates are important in animal feed?
- 3. What factors contribute to the quality of animal feed?
- 4. What is the role of water in animal feed?
- 5. Explain the role of proteins, fats, vitamins and minerals in the animal feed.
- 6. What are the common methods used to assess the overall quality of animal feed? Explain.

# Session 2: Feed requirements of Dairy animals

Dairy animals have specific nutritional requirements that must be met in order to maintain good health, support milk production, and ensure high-quality milk. In order to meet these requirements, dairy farmers must carefully select and manage feed ingredients, formulate rations, and monitor animal health and performance.

Here are the key feed requirements of dairy animals:

Energy: Dairy animals require energy in the form of carbohydrates and fats to support milk production and other physiological functions. The amount of energy required varies depending on factors such as age, body weight, and milk production level. Energy requirements can be met through the use



of high-energy feed ingredients such as corn, barley, wheat, and soybean meal, as well as fats and oils.

Protein: Protein is essential for building and repairing tissues, including milkproducing cells. Dairy animals require high-quality protein sources such as soybean meal, canola meal, cottonseed meal, and alfalfa hay to meet their protein requirements. The amount of protein required varies depending on factors such as age, body weight, and milk production level.

Fibre: Fibre is essential for maintaining a healthy digestive system and preventing digestive disorders such as acidosis. Dairy animals require a balance of digestible and indigestible fibre in their diet. Good sources of fibre include hay, silage, and straw.



Vitamins: Dairy animals require a range of vitamins, including vitamins A, D, E, and K, as well as B-complex vitamins such as thiamine, riboflavin, and niacin. These vitamins are necessary for proper metabolism, immune function, and overall health. Vitamin requirements can be met through the use of vitamin supplements or by including feed ingredients that are naturally high in vitamins.

Minerals: Minerals such as calcium, phosphorus, magnesium, and potassium are essential for strong bones, healthy muscles, and other physiological functions.

Dairy animals require a balance of macro-minerals and trace minerals in their diet. Good sources of minerals include mineral supplements and feed ingredients such as alfalfa meal, wheat bran, and molasses.

Water: Water is essential for maintaining hydration, regulating body temperature, and supporting metabolic functions. Dairy animals require a consistent supply of clean, fresh water at all times.

In order to meet the feed requirements of dairy animals, farmers must carefully select and manage feed ingredients, formulate rations, and monitor animal health and performance. Here are some best practices for feeding dairy animals:

Use high-quality feed ingredients: Good quality feed ingredients are essential for meeting the nutritional requirements of dairy animals. Farmers should source feed ingredients from reputable suppliers and store them properly to maintain their quality and freshness.

Formulate balanced rations: Dairy farmers should work with a nutritionist to formulate rations that meet the specific nutritional needs of their animals. Rations should be balanced for energy, protein, fibre, vitamins, and minerals, and should be adjusted as necessary to account for changes in animal age, weight, and milk production level.

Monitor feed intake: Dairy farmers should monitor feed intake to ensure that animals are consuming the recommended amount of feed. Changes in feed intake can be an early indicator of health or management issues.

Monitor animal health and performance: Regular monitoring of animal health and performance can help to identify potential nutritional deficiencies or health issues. Farmers should monitor factors such as body weight, milk production, milk quality, and overall animal behaviour.

Provide clean water: Dairy animals require a consistent supply of clean, fresh water always. Farmers should regularly clean and maintain water sources to ensure that animals have access to clean water.

In summary, meeting the feed requirements of dairy animals requires careful selection and management of feed ingredients, formulation of balanced rations, and regular monitoring of animal health and performance.

# Major categories of feed ingredients used for preparation of rations

There are many different feed ingredients that can be used in the preparation of rations for livestock, including dairy cows, beef cattle, swine, poultry, and other species. These feed ingredients can be divided into several major categories based on their nutritional composition and other properties. Here are some of the major categories of feed ingredients used for the preparation of rations:

Cereal Grains: Cereal grains are a major source of energy in livestock diets. They are high in carbohydrates, primarily starch, and low in protein. The most commonly used cereal grains in livestock diets are corn, wheat, barley, sorghum, and oats. These grains can be fed whole or processed, such as rolled or ground, to improve their digestibility.



Protein Sources: Protein is an essential nutrient for livestock, and many different feed ingredients can be used as protein sources in rations. Some of the most common protein sources include soybean meal, cottonseed meal, canola meal, sunflower meal, distiller's grains, and fish meal. These protein sources vary in their protein content, digestibility, and amino acid profile.

Forages: Forages are plant materials that are typically high in fibre and used to provide bulk and structure in livestock diets. Common forages used in livestock diets include alfalfa hay, grass hay, corn silage, sorghum silage, and haylage. Forages are an important source of fibre, which is essential for digestive health in livestock.

By-Products: Many different by-products from the food and beverage industry can be used as feed ingredients in livestock diets. These by-products can be high in energy, protein, and other nutrients, and can be an economical alternative to more traditional feed ingredients. Examples of by-products used in livestock diets include bakery waste, distiller's grains, citrus pulp, and beet pulp.

Fats and Oils: Fats and oils are a concentrated source of energy in livestock diets and can be used to increase the energy density of rations. Common sources of fats and oils used in livestock diets include soybean oil, corn oil, canola oil, and animal fats.

Minerals and Vitamins: Minerals and vitamins are essential nutrients that are required in small amounts in livestock diets. Common mineral sources used in livestock diets include limestone, dicalcium phosphate, and trace mineral premixes. Vitamin sources used in livestock diets include synthetic vitamins and natural sources such as alfalfa meal and fish meal.

Additives: Additives are feed ingredients that are added to livestock diets for specific purposes, such as improving feed efficiency, promoting growth, or controlling disease. Common additives used in livestock diets include antibiotics, probiotics, enzymes, and organic acids.

Roughages: Roughages are bulky feed ingredients that are high in fiber and low in energy. Common roughages used in livestock diets include straw, corn stover, and other crop residues. Roughages are important for promoting digestive health and preventing digestive disorders such as acidosis.

When formulating rations for livestock, it is important to consider the nutrient requirements of the animals, the availability and cost of feed ingredients and any special considerations related to animal health and performance. By selecting and managing feed ingredients carefully, livestock producers can ensure that their animals receive a balanced and nutritious diet that supports their health and productivity.

# **EXERCISE**

## A) FILL IN THE BLANKS:

 Dairy animals have specific nutritional requirements that must be met in order to maintain \_\_\_\_\_, \_\_\_\_,

and ensure \_\_\_\_\_.

- The amount of protein required varies depending on factors such as age, \_\_\_\_\_\_, and \_\_\_\_\_ level.
- 3. Dairy animals require a balance of \_\_\_\_\_\_ and \_\_\_\_\_ in their diet.
- 4. Forages are an important source of \_\_\_\_\_\_.
- 5. \_\_\_\_\_\_ are bulky feed ingredients that are high in fibre and low in energy.

## **B) STATE TRUE OR FALSE:**

- 1. Energy requirements can be met through the use of high-energy feed ingredients.
- 2. Protein is essential for building and repairing tissues.
- 3. Fibre is not essential for maintaining a healthy digestive system.
- 4. Vitamin requirements can be met through the use of vitamin supplements.
- 5. Cereal grains are not a major source of energy in livestock diets.

6. Roughages are not important for promoting digestive health.

## C) ANSWER THE FOLLOWING QUESTIONS:

- 1. What are the key feed requirements of dairy animals?
- 2. What is formulate balanced rations?
- 3. What are the major categories of feed ingredients used for the preparation of rations?
- 4. What is the role of fats and oil in animal feed?
- 5. What factors should be considered while formulating rations for livestock?
- 6. What are the major categories of feed ingredient? Explain.

# Session 3: Equipment and machinery used in preparation of animal feed

The preparation of animal feed involves several steps, including grinding, mixing, and pelleting. To accomplish these tasks, various types of equipment and machinery are used. Here are some of the most common types of equipment and machinery used in the preparation of animal feed:

Grinders: Grinders are used to reduce the particle size of feed ingredients, improving digestibility and increasing the surface area available for enzymatic digestion. They are available in a variety of sizes and configurations, including hammer mills, roller mills, and crushers. Hammer mills are the most commonly used type of grinder in the feed industry, as they are versatile and easy to use. Roller mills are also commonly used, particularly for producing uniform particle size in mash feeds.

Mixers: Mixers are used to combine different feed ingredients into a homogeneous mixture. They are available in a variety of sizes and configurations, ranging from small handheld mixers to large stationary mixers. Horizontal mixers are the most commonly used type of mixer in the feed industry, as they are efficient and provide uniform mixing. Vertical mixers are also available and can be useful for certain types of feed, such as those containing large amounts of hay or straw.

Pellet Mills: Pellet mills are used to compress and extrude feed ingredients into pellets. Pelleting improves feed efficiency by increasing the density of the feed and reducing feed wastage. Pellet mills come in various sizes and designs, but all consist of a die and rollers. The feed ingredients are forced through the die by the rollers, which compress them into pellets of a specific size and shape. Pellet mills can be manual, semi-automatic, or fully automated, depending on the desired level of automation.



Conveyors: Conveyors are used to transport feed ingredients and finished feed products between different stages of the feed production process. They are available in various types, including screw conveyors, bucket elevators, and belt conveyors. Screw conveyors are the most commonly used type of conveyor in the feed industry, as they are reliable and efficient.

Scales and Weighing Systems: Scales and weighing systems are used to accurately measure and control the amount of feed ingredients used in the production of animal feed. They are available in various types, including platform scales, hopper scales, and automated weighing systems. Automated weighing systems use load cells and computer software to control the amount of feed ingredients used, improving accuracy and efficiency.

Extruders: Extruders are specialized pieces of equipment that are used to produce high-quality animal feed, particularly for aquaculture and pet food. Extruders work by combining heat, pressure, and shear forces to cook and process the feed ingredients. The resulting feed is more easily digestible and has improved nutrient bioavailability.

Dryers: Dryers are used to remove moisture from feed products, increasing their shelf life and reducing the risk of spoilage. They are commonly used in the production of pelleted feeds, as the pellets must be dried before they can be stored or transported. Dryers come in various types, including rotary dryers, fluidized bed dryers, and belt dryers.

Grading and Screening Equipment: Grading and screening equipment is used to sort and separate feed ingredients and finished feed products based on particle size or density. This equipment can be used to remove impurities or to create different size or density fractions of the feed. Common types of grading and screening equipment include sieves, screens, and air classifiers.

Packaging Equipment: Packaging equipment is used to package finished feed products into bags or containers for storage and transport. This equipment can be manual or automated, and may include bagging machines, filling machines, and labelling machines. Packaging equipment is an important part of the feed production process, as it ensures that finished products are protected from contamination and are easily transportable.

Control and Monitoring Systems: Control and monitoring systems are used to regulate and optimize the feed production process. These systems can include software programs, sensors, and data loggers that track feed ingredients, production rates, and quality parameters. Control and monitoring systems are particularly important for large-scale feed production operations, as they allow for real-time monitoring and adjustment of the production process.

In addition to these types of equipment and machinery, there are many other specialized tools and devices used in the feed industry, including moisture meters, particle size analysers, and bagging machines.

The selection of equipment and machinery used in the preparation of animal feed depends on several factors, including the type and quantity of feed being produced, the available resources, and the level of automation desired. Here are some key considerations for selecting equipment and machinery for animal feed preparation:

Type of Feed: Different types of animal feed require different types of equipment and machinery. For example, pelleted feed requires a pellet mill, while mash feed can be produced using a hammer mill and mixer. Specialty feeds, such as those for aquaculture or pet food, may require specialized processing equipment, such as extruders.

Production Volume: The size of the operation and the volume of feed being produced will influence the selection of equipment and machinery. Small-scale operations may only require basic equipment, such as a grinder and mixer, while larger operations may require more specialized and automated equipment to increase efficiency.

Available Resources: The available resources, such as electricity, water, and labor, will also influence the selection of equipment and machinery. For example, a location without access to electricity may require manual or hand-cranked equipment. Similarly, a location without access to a reliable water supply may require dry processing methods.

Maintenance and Repair: Maintenance and repair requirements should also be considered when selecting equipment and machinery. Equipment that is difficult to maintain or repair can result in downtime and decreased efficiency. It is important to choose equipment that is reliable and easy to maintain, with accessible parts and repair services.

Cost: Cost is also an important consideration when selecting equipment and machinery. The initial cost of the equipment, as well as the ongoing operating costs, should be taken into account. While it may be tempting to choose the least expensive equipment, it is important to consider the long-term cost-effectiveness of the equipment and the potential for increased efficiency and productivity.

In selecting equipment and machinery for animal feed preparation, it is important to consider the specific needs and goals of the operation. Some key factors to consider include the type and quantity of feed being produced, the available resources, the level of automation desired, and the long-term cost-effectiveness of the equipment. By carefully selecting the right equipment and machinery, animal feed producers can improve their efficiency, increase their productivity, and produce high-quality feed products for their customers.

# Maintenance of equipment and machinery

Proper maintenance of equipment and machinery is essential to ensure that they remain in good working condition, perform efficiently, and have a long service life. Neglecting maintenance can result in costly breakdowns, increased downtime, and reduced productivity. In this book, we will discuss the importance of equipment and machinery maintenance, common maintenance practices, and tips for developing an effective maintenance program.

## Importance of Equipment and Machinery Maintenance:

Improved Reliability: Regular maintenance reduces the risk of equipment failures, breakdowns, and unplanned downtime. This results in improved reliability and increased production uptime.

Increased Efficiency: Well-maintained equipment operates more efficiently, which can result in reduced energy consumption, lower operating costs, and improved product quality.

Longer Service Life: Proper maintenance can extend the service life of equipment, reducing the need for costly repairs and replacements.

Enhanced Safety: Regular maintenance can identify and mitigate potential safety hazards, reducing the risk of accidents and injuries.

## **Common Maintenance Practices:**

There are several common maintenance practices that can be used to keep equipment and machinery in good working order:

Inspections: Regular inspections are essential to identify potential problems before they escalate. Inspections should be performed by trained personnel and should include visual inspections, listening for unusual noises, checking for leaks, and verifying proper operation of safety features.

Lubrication: Proper lubrication is essential to reduce friction, prevent wear, and extend the service life of equipment. Lubrication should be performed on a regular schedule using the manufacturer's recommended lubricants and procedures.

Cleaning: Regular cleaning is important to remove dirt, debris, and other contaminants that can damage equipment or interfere with its operation. Cleaning should be performed using appropriate cleaning agents and methods, taking care not to damage sensitive components or electrical systems.

Calibration: Calibration ensures that equipment is operating within the manufacturer's specified tolerances. Calibration should be performed on a regular schedule using calibrated instruments and equipment.

Replacement of Wear Parts: Many types of equipment have wear parts that need to be replaced periodically. Wear parts should be inspected on a regular basis and replaced as needed to prevent equipment failure.

## Tips for Developing an Effective Maintenance Program:

Developing an effective maintenance program can be challenging, but there are several tips that can help:

Develop a Plan: Develop a comprehensive maintenance plan that includes schedules, procedures, and responsibilities. The plan should be based on the manufacturer's recommendations and should take into account the operating environment, the frequency of use, and the criticality of the equipment.

Train Personnel: Personnel responsible for equipment maintenance should receive comprehensive training on maintenance procedures, safety practices, and troubleshooting techniques.

63

Document Everything: Document all maintenance activities, including inspections, repairs, and replacements. This information can be used to track equipment performance, identify trends, and make informed decisions about maintenance schedules and replacement cycles.

Use Technology: Many modern equipment and machinery come with built-in sensors and diagnostic systems that can monitor equipment performance, identify potential problems, and provide alerts when maintenance is required. These systems can be integrated with maintenance management software to automate maintenance schedules and reduce the risk of equipment failure.

Schedule Downtime: Equipment maintenance often requires downtime, which can impact production schedules. To minimize the impact of downtime, schedule maintenance during periods of low production or when equipment is not in use. Proper maintenance of equipment and machinery is essential to ensure that they remain in good working condition, perform efficiently, and have a long service life. Common maintenance practices include inspections, lubrication, cleaning, calibration, and replacement of wear parts. Developing an effective maintenance program requires developing a plan, training personnel, documenting maintenance activities, using technology, and scheduling downtime.

# Preparation of concentrate mixture

Concentrate mixture is a type of animal feed that is used to supplement the diets of livestock. It is typically made up of a combination of grains, protein sources, and mineral and vitamin supplements. In this book, we will discuss the preparation of concentrate mixture, including the selection of ingredients, mixing and processing methods, and quality control measures.

# Selection of Ingredients:

The selection of ingredients for concentrate mixture should be based on several factors, including the nutritional requirements of the animals, the availability and cost of ingredients, and the desired performance outcomes. The following are some common ingredients used in concentrate mixtures:

Grains: Common grains used in concentrate mixtures include corn, wheat, barley, oats, and sorghum. These grains provide energy and are high in carbohydrates.

Protein Sources: Protein sources used in concentrate mixtures include soybean meal, cottonseed meal, canola meal, and distillers' grains. These protein sources provide essential amino acids and are used to meet the protein requirements of the animals.

Mineral and Vitamin Supplements: Concentrate mixtures may also include mineral and vitamin supplements to ensure that animals are receiving all the necessary nutrients for optimal health and performance. These supplements may include calcium, phosphorus, salt, and trace minerals such as copper, zinc, and manganese.

Mixing and Processing Methods:

The mixing and processing methods used to prepare concentrate mixture can have a significant impact on the quality and consistency of the final product. The following are some common mixing and processing methods used in concentrate mixture preparation:

Grinding: Grains and other ingredients may be ground to reduce particle size, which can improve digestibility and nutrient availability.

Mixing: Once the ingredients are selected and ground, they are typically mixed together in a mixer. The mixing time and speed can be adjusted to ensure that the ingredients are thoroughly blended.

Pelleting: Pelleting is a process in which the mixed concentrate is compressed into pellets. Pelleting can improve feed intake and digestibility and reduce wastage.

Crumbling: Crumbling is a process in which pellets are broken down into smaller pieces. This can improve feed intake and digestibility for animals that have difficulty consuming larger pellets.

## **Quality Control Measures:**

To ensure the quality and consistency of concentrate mixture, several quality control measures should be implemented. The following are some common quality control measures:

Ingredient Analysis: Each ingredient should be analysed for nutrient content, moisture, and contaminants such as mold and toxins.

Batch Testing: After the concentrate mixture is prepared, a sample should be taken and analyzed for nutrient content and quality.

Record Keeping: All batches of concentrate mixture should be labelled and recorded, including the date of preparation, batch number, and ingredient information.

Storage: Concentrate mixture should be stored in a clean, dry, and well-ventilated area to prevent spoilage and contamination.

Concentrate mixture is a valuable supplement to the diets of livestock, providing essential nutrients and energy to support optimal health and performance. The preparation of concentrate mixture involves the selection of ingredients, mixing and processing methods, and quality control measures. By following these guidelines, farmers and producers can ensure that their animals are receiving a high-quality, consistent, and nutritionally balanced diet.

## Storage of animal feed

Storage of animal feed is an essential aspect of animal husbandry. Proper storage of animal feed ensures that the feed remains safe, nutritious, and free from contaminants. In this book, we will discuss the key factors to consider when storing animal feed, including storage location, container type, temperature and humidity control, and pest management. Storage Location:

The location of the storage area is an important factor to consider when storing animal feed. The storage area should be clean, dry, well-ventilated, and free from pests. The area should be away from direct sunlight, heat sources, and moisture, as these can cause spoilage, mold growth, and nutrient loss. Ideally, the storage area should be located in a cool, dry place, such as a barn or a feed room. Container Type:

The type of container used for storing animal feed is also critical. The container should be durable, air-tight, and pest-proof. Common container types include bags, bins, and barrels. Bags should be made of strong, tear-resistant material and should be sealed to prevent moisture and pest entry. Bins and barrels should be made of food-grade materials and should have tight-fitting lids. Containers should be stacked off the floor to prevent moisture damage and pest infestation.

## Temperature and Humidity Control:

Temperature and humidity control are essential to prevent spoilage and mold growth in animal feed. Ideally, the storage area should have a consistent temperature and humidity level. Temperature should be kept below 75°F to prevent mold growth and nutrient loss. Humidity should be kept below 70% to prevent moisture build-up and spoilage. If the storage area is prone to high humidity, a dehumidifier can be used to reduce moisture levels.

## Pest Management:

Pest management is crucial in the storage of animal feed. Pests such as rodents and insects can contaminate feed and cause spoilage. To prevent pest infestation, the storage area should be kept clean, and any spills or leaks should be cleaned up promptly. The storage area should be inspected regularly for signs of pest activity, such as droppings or gnaw marks. Pesticides should be used only as a last resort and should be stored in a separate area away from the animal feed. Proper storage of animal feed is crucial to maintaining the nutritional value, safety, and quality of the feed. The storage location should be clean, dry, and well-ventilated, and the container should be durable and pest-proof. Temperature and humidity levels should be controlled to prevent spoilage and mold growth. Pest management measures should be implemented to prevent contamination by rodents and insects. By following these guidelines, farmers and producers can ensure that their animals receive high-quality, safe, and nutritious feed.

# Structures used for storage of animal feed

There are various structures used for the storage of animal feed, and the choice of structure depends on factors such as the type and quantity of feed, available space, budget, and climate. Here are some of the most common structures used for storing animal feed:



Silos: Silos are tall cylindrical or rectangular structures used for storing large quantities of animal feed. They are made of metal, concrete, or wood and can be either sealed or unsealed. Sealed silos are airtight and are used to store moist or high-moisture feeds such as silage, while unsealed silos are used to store dry feeds such as grains and pellets. Silos are often equipped with ventilation systems to maintain a cool, dry environment and prevent spoilage.

Bins: Bins are smaller structures used for storing animal feed, and they come in different shapes and sizes. They can be made of wood, metal, or plastic, and they are often used for storing dry feeds such as grains, pellets, and mineral supplements. Bins can be either free-standing or mounted on walls, and they should be placed in a dry, well-ventilated area to prevent spoilage.



Bulk bags: Bulk bags are large, flexible bags made of woven polypropylene, and they are often used for storing dry animal feed such as grains, pellets, and powders. They come in different sizes and can hold up to several tons of feed. Bulk bags are often placed on pallets for ease of

transport and storage, and they should be kept in a dry, cool area to prevent spoilage.

Totes: Totes are large plastic containers used for storing liquids, powders, and small pellets. They are often used for storing supplements and medications for livestock. Totes come in different sizes, and they are stackable, making them space-efficient. They should be kept in a dry, cool area to prevent spoilage.



Hoppers: Hoppers are structures used for storing and dispensing feed. They are often used in automated feeding systems and are designed to dispense a predetermined amount of feed at a time. Hoppers can be made of metal, plastic, or concrete and should be kept in a dry, well-ventilated area to prevent spoilage. Pits: Pits are used for storing silage and other moist animal feeds. They are excavated into the ground and lined with concrete or plastic to prevent moisture from seeping into the soil. Pits can be either covered or uncovered, and they should be well-ventilated to prevent mold growth and spoilage.

In conclusion, the type of structure used for storing animal feed depends on factors such as the type and quantity of feed, available space, and climate. It is important to choose a structure that provides adequate protection against moisture, pests, and other contaminants to ensure the quality and safety of the

animal feed. Proper ventilation and temperature control are also crucial to prevent spoilage and mold growth.

## **EXERCISE**

#### A) FILL IN THE BLANKS:

- 1. \_\_\_\_\_\_ are used to reduce the particle size of feed ingredients.
  - 2. \_\_\_\_\_ are tall cylindrical or rectangular structures used for storing large quantities of animal feed.
  - Totes are large plastic containers used for storing \_\_\_\_\_\_\_, powders, and \_\_\_\_\_\_.
  - The preparation of animal feed involves several steps, including grinding, \_\_\_\_\_\_.
  - 5. \_\_\_\_\_ are structures used for storing and dispensing feed.
  - 6. \_\_\_\_\_\_ is essential to reduce friction.
  - Proper storage of animal feed is crucial to maintaining the nutritional value, \_\_\_\_\_\_, and \_\_\_\_\_.
  - 8. \_\_\_\_\_ is crucial in the storage of animal feed.
  - 9. \_\_\_\_\_ and \_\_\_\_\_ levels should

be controlled to prevent spoilage.

10. Storage of animal feed is an essential aspect of \_\_\_\_\_\_.

## **B) STATE TRUE OR FALSE:**

1) The container should be durable, air-tight, and pest-proof.

- 2) To prevent pest infestation, the storage area should not be kept clean.
- 3) Dehumidifier is not used to reduce moisture levels.
- 4) Humidity should be kept below 70% to prevent moisture buildup and spoilage.
- 5) Concentrate mixture is a valuable supplement to the diets of livestock.
- 6) Calibration ensures that equipment is operating within the manufacturer's specified tolerances.
- Regular maintenance doesn't reduce the risk of equipment failures.

## C) SHORT ANSWER TYPE QUESTION:

- 1. What are the steps involved in preparation of animal feed?
- 2. What are grinders?
- 3. Why is proper maintenance of equipment and machinery is essential?
- 4. What are hoppers?
- 5. What are silos?
- 6. Why are dryers used?
- 7. What is the use of grading and screening equipment?
- 8. What should we do to prevent pest?

## D) ANSWER THE FOLLOWING QUESTIONS:

- 1. What are the most common types of equipment and machinery used in the preparation of animal feed? Explain briefly.
- 2. Write a note on selecting equipment and machinery for animal feed preparation.
- 3. Why equipment and machineries should be maintained? What are the common maintenance practices?

- 4. What points should we consider in developing an Effective Maintenance Program?
- 5. Write a note on preparation of concentrate mixture?
- 6. What key factors should be considered in preparation of animal feed?
- 7. Write a note on structures used for storage of animal feed.

# Session 4: Maintain the feed and water supply in a dairy farm

Feed and fodder are both essential components of a dairy farm operation, as they provide the necessary nutrition for dairy cows to produce milk.

Feed typically refers to the concentrated, processed feeds that are given to dairy cows, such as grains, soybeans, and other protein-rich supplements. These feeds are typically purchased from feed mills or other suppliers, and they provide the necessary nutrients and energy that dairy cows need to maintain their health and productivity.

Fodder, on the other hand, refers to the natural forage and grasses that are grown on the farm and used as feed for dairy cows. This can include pasture, hay, silage, and other forage crops that are grown specifically to feed dairy cows. Fodder is typically less expensive than purchased feed, and it also provides additional health benefits to dairy cows, such as improved digestion and overall health.

In a dairy farm, it is important to strike a balance between the use of purchased feed and fodder. While purchased feed is typically more consistent and can provide more targeted nutrition, it can also be more expensive and may not provide the same health benefits as natural forage. On the other hand, relying too heavily on fodder can limit the amount of nutrition and energy that dairy cows receive, which can impact their productivity and overall health. A balanced approach that incorporates both purchased feed and natural forage is typically the most effective way to ensure that dairy cows receive the necessary nutrition and care they need to produce high-quality milk.

## Plan for ensuring regular supply of feed and fodder in a dairy farm

Ensuring a regular supply of feed and fodder is essential for the success of a dairy farm. Here are some steps that can be taken to ensure a consistent and highquality supply of feed and fodder:

Crop planning: Develop a crop plan that takes into account the nutritional requirements of the dairy cows and the growing conditions in the region. This plan should include the types of forage crops to be grown, the acreage needed for each crop, and the planting and harvesting schedules.

Soil testing and management: Conduct regular soil tests to determine the nutrient content of the soil and ensure that the crops are getting the right balance of nutrients. Soil management practices such as crop rotation, cover cropping, and fertilization can also help to maintain soil health and increase crop yields.

Storage facilities: Build or purchase adequate storage facilities for feed and fodder, including silos, hay barns, and grain bins. These facilities should be designed to protect feed and fodder from moisture, pests, and other contaminants.

Quality control: Implement quality control measures to ensure that the feed and fodder being produced and stored meet the nutritional needs of the dairy cows. This may involve regular testing of the feed and fodder for nutrient content and quality.

Supplier relationships: Build relationships with reliable suppliers of purchased feed and supplements. Regularly review supplier performance and negotiate contracts to ensure a consistent and affordable supply of feed and supplements. Efficiency measures: Implement efficiency measures to reduce waste and increase the use of available resources. This may include practices such as composting, feeding excess crops to other livestock, and using manure as fertilizer.

By implementing these steps, a dairy farm can ensure a regular and high-quality supply of feed and fodder, which in turn can lead to increased milk production, improved animal health, and greater overall profitability.

## Water requirement and supply for dairy products

Dairy products are an essential component of the human diet and are consumed globally. Milk, cheese, butter, and other dairy products provide essential nutrients like calcium, protein, vitamins, and minerals. The dairy industry is an important source of livelihood for millions of people worldwide, contributing to the global economy.

Water is a critical resource for dairy production, and its availability and quality play a significant role in the sustainability of the dairy industry. This book will explore the water requirement and supply for dairy products and the sustainability challenges facing the dairy industry.



## Water Requirements for Dairy Production:

The water requirement for dairy production varies depending on the type of animal, the stage of production, and environmental conditions. Water is essential for several functions in dairy production, including: Hydration: Dairy animals require water for basic body functions like digestion, blood circulation, and temperature regulation. Water helps to maintain body fluids, which are essential for milk production.

Milk Production: Milk is composed of approximately 87% water, and the production of milk requires a considerable amount of water. A lactating cow requires an average of 4-5 gallons of water per day to produce one gallon of milk.

Cleaning and Sanitizing: Dairy production involves several processes that require water, including cleaning and sanitizing equipment and facilities.

Irrigation: Water is also required for irrigation to grow crops that are used as feed for dairy animals.

In addition to the direct water requirements for dairy production, the dairy industry also has an indirect impact on water use. For example, water is required for crop production to feed dairy animals, and the production of feed crops requires irrigation, which can contribute to water scarcity.

Water Supply for Dairy Production:

The availability and quality of water significant role play а in the sustainability of the dairy industry. The primary sources of water for dairy production are surface water and groundwater. The quality of water from these sources can vary depending on factors like seasonal changes, weather patterns, and human activities like agricultural and industrial activities.



Surface water is obtained from rivers, lakes, and other bodies of water, and it is commonly used for dairy production in areas with adequate rainfall. However, surface water can be contaminated with pollutants from upstream activities like agricultural runoff, industrial discharges, and municipal wastewater. Contaminated surface water can pose a health risk to dairy animals and humans who consume dairy products.

Groundwater is obtained from aquifers and is commonly used for dairy production in areas with low rainfall or limited surface water resources. However, groundwater can also be contaminated with pollutants from activities like agricultural and industrial activities, which can pose a health risk to dairy animals and humans who consume dairy products.

In addition to the challenges of water quality, the availability of water for dairy production can also be affected by climate change. Climate change can lead to changes in rainfall patterns, increased temperatures, and changes in water availability. These factors can impact the availability and quality of water for dairy production, affecting the sustainability of the dairy industry.

Dairy production is a vital industry that provides essential nutrition to people around the world. However, the production of dairy products can have significant environmental impacts, including water use. Water is a critical resource in dairy production, and its sustainable management is essential for the long-term viability of the industry. This book will explore the sustainability challenges related to water use in dairy production.

## Sustainability Challenges in Dairy Production Related to Water Use:

## Water Scarcity:

Water scarcity is a significant sustainability challenge in dairy production. Dairy production requires a significant amount of water for animal hydration, cleaning, and processing. However, in many regions of the world, water resources are limited, and competition for water is increasing due to population growth and climate change. As a result, dairy production can put pressure on already scarce water resources, leading to conflicts between different water users and environmental degradation.

## Water Pollution:

Dairy production can contribute to water pollution, which is a significant sustainability challenge. The discharge of manure and wastewater from dairy

farms can contain high levels of nutrients, pathogens, and other pollutants that can contaminate water sources. This pollution can harm aquatic ecosystems and human health, leading to economic and environmental costs.

## Energy Use:

Energy use is another sustainability challenge related to water use in dairy production. The pumping, heating, and treatment of water require significant amounts of energy, contributing to greenhouse gas emissions and climate change. In addition, the production and transport of feed and other inputs required for dairy production also contribute to energy use and emissions.

## Land Use:

Dairy production can also have significant land-use impacts related to water use. The production of feed crops for dairy animals can require large amounts of land, water, and other resources. This can lead to deforestation, habitat destruction, and biodiversity loss, which can have long-term environmental impacts.

## Animal Welfare:

Animal welfare is another sustainability challenge related to water use in dairy production. Dairy animals require access to clean and fresh water to maintain their health and well-being. However, inadequate water supply or poor water quality can lead to dehydration, stress, and illness, leading to reduced productivity and increased veterinary costs.



## Sustainable Management Practices for Water Use in Dairy Production:

The following sustainable management practices can help address the sustainability challenges related to water use in dairy production: Water Conservation:

Water conservation practices can help reduce water use in dairy production. For example, improving water efficiency in animal housing and milking parlours can help reduce water use for cleaning and sanitation. In addition, water-saving technologies such as drip irrigation and rainwater harvesting can help reduce water use in crop production for animal feed.

Water Recycling and Reuse:

Water recycling and reuse can help reduce the impact of dairy production on water resources. For example, treated wastewater and manure can be used for irrigation or other non-potable purposes, reducing the demand for freshwater. In addition, water-efficient technologies such as membrane filtration and reverse osmosis can help treat wastewater and other sources of water for reuse.

### Nutrient Management:

Proper nutrient management practices can help reduce water pollution from dairy production. For example, using manure as fertilizer can help reduce the need for synthetic fertilizers, reducing the risk of nutrient runoff and water pollution. In addition, technologies such as anaerobic digestion can help convert manure into biogas, reducing greenhouse gas emissions and generating renewable energy.

### Improved Animal Welfare:

Improving animal welfare can help reduce the impact of dairy production on water resources. Providing dairy animals with clean and fresh water can help maintain their health and productivity, reducing the need for veterinary interventions and the associated environmental impacts. In addition, reducing stress and improving animal welfare can also improve milk quality and productivity.

## Factors affecting water needs of dairy animals

Water is an essential nutrient for dairy animals as it is involved in various metabolic functions like digestion, nutrient absorption, blood circulation, temperature regulation, and milk production. Dairy animals need an adequate supply of clean and fresh water to maintain optimal health, productivity, and overall well-being. In this book, we will explore the factors affecting the water needs of dairy animals.



### Factors Affecting Water Needs of Dairy Animals:

### **Stage of Production:**

The water requirement of dairy animals varies depending on their stage of production. Lactating cows require more water than dry cows or heifers. Milk production requires a significant amount of water, and a lactating cow requires about four to five gallons of water per day to produce one gallon of milk. A cow's water requirement can increase by 50% during peak milk production, which usually occurs two to three months after calving. In contrast, dry cows or heifers have lower water requirements than lactating cows.

## **Environmental Conditions:**

Environmental conditions such as temperature, humidity, and air movement can affect the water needs of dairy animals. Dairy animals need more water in hot and humid conditions as they sweat to regulate their body temperature. The amount of water lost through sweating is proportional to the animal's body weight, and lactating cows can lose up to 20% of their body weight in water during hot weather. Therefore, lactating cows in hot and humid environments need more water to maintain hydration and milk production.

## Feed Composition:

The composition of feed can affect the water needs of dairy animals. High fibre diets require more water for proper digestion and to prevent digestive problems like constipation. For instance, lactating cows on a high fibre diet may need up to 30% more water than those on a low fibre diet. High concentrate diets also require more water, as they can cause dehydration and acidosis. Therefore, the type and composition of feed can affect the water needs of dairy animals.

## Body Weight:

The body weight of dairy animals affects their water requirement. Larger animals need more water than smaller ones, as they have more body mass to maintain. For example, a lactating cow weighing 1,400 pounds may need up to 40 gallons of water per day, while a cow weighing 1,000 pounds may need up to 25 gallons of water per day.

## Milk Production:

Milk production is the primary reason why dairy animals need water. The amount of water needed for milk production depends on the animal's milk yield and stage of lactation. The water content of milk is approximately 87%, and a lactating cow producing 80 pounds of milk per day requires about 320-400 gallons of water per day for milk production alone. The amount of water needed for milk production can be as high as 70% of the total water intake of lactating cows.

## Water Quality:

The quality of water can affect the water needs of dairy animals. Poor water quality can lead to decreased water intake, decreased feed intake, and decreased milk production. High levels of dissolved solids like salts, minerals, and sulphates in water can cause diarrhoea, dehydration, and reduced feed intake. High levels of nitrates can cause methemoglobinemia or blue baby syndrome, a condition that affects the oxygen-carrying capacity of the blood. Therefore, dairy animals need clean and fresh water to meet their water needs and maintain optimal health and productivity.

## Health Status:

The health status of dairy animals can affect their water needs. Sick or diseased animals may have increased water requirements due to increased fluid loss from diarrhoea, fever, or other health conditions. Additionally, animals on medication may have increased water needs due to the medication's side effects.

## **Physiological State:**

The water requirement of dairy animals is influenced by their physiological state, such as pregnancy and lactation. Pregnant animals require more water than nonpregnant animals, and lactating animals require more water than non-lactating animals.

## **Exercise and Activity Level:**

The water requirement of dairy animals is influenced by their exercise and activity levels. Increased activity levels can increase their water requirements, and animals that exercise intensely require more water than animals that are sedentary.

## **Genetics:**

The water requirement of dairy animals can be influenced by their genetic makeup. Some breeds of dairy animals require more water than others due to differences in body size, milk production, and other factors.

Water is a critical resource in dairy production, used for animal hydration, cleaning, and processing. However, water resources are limited in many regions of the world, and competition for water is increasing due to population growth and climate change. As a result, water conservation is becoming increasingly important in dairy production. This book will explore management practices for water conservation in dairy production.

# Management Practices for Water Conservation in Dairy Production: Monitoring and Record Keeping:

Monitoring and record-keeping are essential practices for water conservation in dairy production. By monitoring water use and identifying areas where water use can be reduced, dairy producers can identify opportunities for conservation. Keeping records of water use over time can also help identify trends and potential areas for improvement.

### Water-Efficient Equipment:

The use of water-efficient equipment is an important practice for water conservation in dairy production. For example, installing low-flow faucets and showerheads in milking parlours and animal housing can significantly reduce water use. In addition, using water-efficient cleaning systems, such as high-pressure, low-volume systems, can reduce water use for cleaning.

### **Proper Cleaning and Sanitation Practices:**

Proper cleaning and sanitation practices can help reduce water use in dairy production. For example, using a two-stage cleaning process, where equipment is first rinsed with cold water and then cleaned with hot water, can reduce water use by up to 50%. In addition, using cleaning solutions that require less water for rinsing can also reduce water use.

### **Irrigation Management:**

Irrigation management is an essential practice for water conservation in dairy production. Irrigation scheduling based on plant water requirements and soil moisture levels can help reduce water use. In addition, using technologies such as drip irrigation and soil moisture sensors can help ensure that water is applied only where and when it is needed.

#### **Rainwater Harvesting:**

Rainwater harvesting is a sustainable practice that can help reduce water use in dairy production. Capturing and storing rainwater can provide a source of water for irrigation, cleaning, and other non-potable uses. In addition, rainwater harvesting can help reduce runoff and erosion, improving soil health and reducing water pollution.

### **Recycling and Reusing Water:**

Recycling and reusing water are important practices for water conservation in dairy production. For example, treated wastewater and manure can be used for irrigation or other non-potable purposes, reducing the demand for freshwater. In addition, water-efficient technologies such as membrane filtration and reverse osmosis can help treat wastewater and other sources of water for reuse.

### Feed Management:

Feed management is an important practice for water conservation in dairy production. Producing feed crops requires significant amounts of water, and reducing the amount of feed wasted can help reduce water use. For example, using precision feeding technologies and improving feed storage and handling practices can help reduce feed waste.

### Land Management:

Land management is an essential practice for water conservation in dairy production. Sustainable land management practices, such as conservation tillage and cover cropping, can improve soil health and water retention, reducing the need for irrigation. In addition, using plant species that are adapted to local water conditions can also help reduce water use.

### Animal Management:

Animal management is an important practice for water conservation in dairy production. Providing animals with clean and fresh water is essential for their health and productivity, but over-provisioning water can lead to wastage. Monitoring animal water intake and providing water in a controlled manner can help reduce water wastage.

### **Education and Training:**

Education and training are essential practices for promoting water conservation in dairy production. Educating dairy producers and farmworkers about water conservation practices can help improve their understanding of the importance of water conservation and encourage them to adopt sustainable management practices.

## **EXERCISE**

### A) ANSWER THE FOLLOWING QUESTIONS:

- 1. Feed typically refers to the \_\_\_\_\_, \_\_\_\_ that are given to dairy cows.
- 2. \_\_\_\_\_ is an important practice for water conservation in dairy production.

3. \_\_\_\_\_\_ is a critical resource in dairy production.

4. \_\_\_\_\_ is an important practice for water conservation in dairy production.

- 5. \_\_\_\_\_ based on plant water requirements.
- 6. Dairy animals require access to \_\_\_\_\_\_ and \_\_\_\_\_ to maintain their health and well-being.
- 7. Dairy animals need more water in hot and \_\_\_\_\_\_ conditions as they sweat to regulate their body temperature.
- 8. \_\_\_\_\_ and \_\_\_\_\_ are both essential components of a dairy farm operation.
- 9. \_\_\_\_\_ can pose a health risk to dairy animals and humans who consume dairy products.
- 10. Dairy animals require water for basic body functions like \_\_\_\_\_\_\_.

### **B) STATE TRUE OR FALSE:**

- 1. Dairy animals need an adequate supply of clean and fresh water to maintain optimal health.
- 2. The water requirement of dairy animals can not be influenced by their genetic makeup.
- 3. Education and training are essential practices for promoting water conservation in dairy production.
- 4. The water requirement of dairy animals is not influenced by their exercise and activity levels.
- 5. Lactating cows can lose up to 20% of their body weight in water during hot weather.
- 6. The composition of feed can not affect the water needs of dairy animals.
- 7. Monitoring and record-keeping are essential practices for water conservation in dairy production

### C) ANSWER THE FOLLOWING QUESTIONS:

- 1. State the difference between feed and fodder.
- 2. What steps should be taken to ensure a consistent and high-quality supply of feed and fodder? Explain briefly.

- 3. What is the importance of water in dairy production?
- 4. What are the sustainability Challenges in Dairy Production Related to Water Use?
- 5. What are the sustainable Management Practices for Water Use in Dairy Production?
- 6. What factors affects water Needs of dairy animals? Explain.
- 7. What are the management Practices for Water Conservation in Dairy Production?